

Ref: TR-META-MMM Version: Date: March 20, 2024

v1.13

Common Media Manifest Metadata **Showing changes from v1.12** 



Ref: TR-META-MMM Version: v1.13 Date: March 20, 2024

# **CONTENTS**

1	Introduct	tion	8
	1.1 Ove	erview	9
	1.1.1	Scope	9
	1.1.2	Media Manifest and Package	9
	1.1.3	Relationship of Media Manifest to Common Metadata	
	1.2 Doc	cument Organization	
		cument Notation and Conventions	
	1.3.1	XML Conventions	12
	1.3.2	Use of Language	13
	1.3.3	General Notes	13
	1.4 Nori	mative References	14
	1.5 Info	rmative References	15
	1.6 Usir	ng Manifest in Other Specifications	15
	1.6.1	Manifest as Components	16
	1.6.2	Reference by Identifier	16
	1.6.3	Scope of Identifiers	16
		nifest Update	
2		g	
		ntifiers	
		et References	
	2.2.1	Location (Location-type)	
	2.2.2	ContainerReference-type	
	2.2.3	Referencing Tracks	
		neral Types Encoding	
	2.3.1	Timecode Encoding	
	2.3.2	OtherID-type	25
	2.3.3	MediaProfile-type	
		ple Types	
3		lanifest	
		npatibility and Source	
	3.1.1	Compatibility	
	3.1.2	Source	
		nifest Subsets	
4	3.2.1	MediaPresentationManifest	
4	Inventor	y	31
		entory-type	
	4.1.1	MediaInventory-type	
	4.1.2	InventorySingleTrack-type	
		entory Asset Types	
	4.2.1	InventoryAudio-type	
	4.2.2	InventoryVideo-type	34



Ref: TR-META-MMM Version: v1.13 Date: March 20, 2024

	4.2.3	InventorySubtitle-type	34
	4.2.4	InventoryImage-type	
	4.2.5	InventoryInteractive-type	
	4.2.6	InventoryAncillary-type	
	4.2.7	InventoryMetadata-type	
	4.2.8	InventoryText-type	
	4.2.9	InventoryManifest-type	
5	Presenta	ations and Playable Sequences	
		sentation	
	5.1.1	PresentationList-type	
	5.1.2	Presentation-type	
	5.1.3	TrackMetadata-type	44
	5.1.4	ContainerLanguagePair-type	49
	5.1.5	Chapter and Marker Metadata	
	5.1.6	Presentations and Adaptive Streaming	
	5.1.7	Ancillary Track Model	
	5.1.8	IMF Reference	
	5.1.9	Presentation Timeline	
	5.2 Play	yable Sequences	
	5.2.1	Playable Sequences Use Cases	
	5.2.2	Chapters, Timelines and Playable Sequences	59
	5.2.3	PlayableSequenceList-type	
	5.2.4	Playable Sequence constraints to support default track selection	
	5.2.5	Playable Sequence for Branching	
6	Picture (	Groups and Galleries	67
	6.1 Pict	ure Group	67
	6.2 Pict	ure Group Type	67
	6.2.1	Picture-Type	68
7	Interacti	ve Applications, Text and Timed Sequences	71
		olications	
	7.1.1	AppsGroupList-type	71
		AppsGroup-type	
	7.2 Tex	t	72
	7.2.1	TextGroupList-type	73
	7.2.2	TextGroup-type	73
	7.3 Tim	ed Events	
	7.3.1	TimedEventSequenceList-type	
	7.3.2	TimedEventSequence-type	74
	7.3.3	TimedEvent-type	
	7.3.4	TimedEventList-type	80
8	Experie	• •	
		erience Structure	
		erience List	
	8.3 Exp	erience-type	85



Ref: TR-META-MMM Version: v1.13 Date: March 20, 2024

8.3.2	ExperienceApp	88
8.3.3	Gallery	
8.3.4	ExperienceChild	
9 Mapping	g ALIDs to Experiences	
9.1 ALI	D-Experience Map List	93
9.2 ALI	D-Experience Map	93
9.2.1	ALIDExperienceMap-type	94
9.2.2	RelatedExperience	96
10 Delivery	File Manifest	98
10.1 File	ManifestInfo-type	98
10.1.1	FileInfo-type	99
10.1.2	FileDelivery-type	100
10.2 File	DeleteManifest	101
11 Media N	fanifest Edit	103
11.1 Me	diaManifestEdit-type	
11.1.1	MediaManifestEditDelete-type	104
11.1.2	MediaManifestEditAdd-type	
Annex A.	Track Selection Process	107
_	ined Preferences	
A.2. Def	ault Audio and Subtitle Track Selection	109
A.2.1.	Default Audio Track Selection	
A.2.2.	Default Primary Subtitling Presentation Track Selection	111
	ernate Subtitling Presentation Track Selection	
A.3.1.		
A.4. Ass	sumed Device Model	
A.4.1.		
A.4.2.	Device Subtitling Mode	
A.4.3.	Subtitle Playback	
A.4.4.	Audio and Subtitle Track Selection	116



This work is licensed under a Creative Commons Attribution 3.0 Unported License.

**NOTE**: No effort is being made by the Motion Picture Laboratories to in any way obligate any market participant to adhere to this specification. Whether to adopt this specification in whole or in part is left entirely to the individual discretion of individual market participants, using their own independent business judgment. Moreover, Motion Picture Laboratories disclaims any warranty or representation as to the suitability of this specification for any purpose, and any liability for any damages or other harm you may incur as a result of subscribing to this specification.



Ref: TR-META-MMM Version: v1.13 Date: March 20, 2024

# **REVISION HISTORY**

See www.movielabs.com/md/manifest/history.html for detailed history.

Version	Date	Description
1.0	July 1, 2014	Initial version.
1.1	September 10, 2014	Added updateNum to Experience-Type Allowed multiple instances of SubType in Audiovisual-type Added FileDeleteManifest and MediaManifestEdit to support delivery use cases.
1.2	October 14, 2014	Schema-only update to reference Common Metadata 2.2.
1.3	February 10, 2015	Support for HDR and ancillary tracks, inline metadata and pre-sale.
1.4	June 12, 2015	<ul> <li>Support for Cross-Platform Extras (CPE)</li> <li>Added Timed Events, Event Location, Text Objects, and thumbnail support in images</li> <li>Added Application and Gallery Basic Metadata</li> <li>Support for region-specific child sequencing (i.e., episode sequencing)</li> <li>Track-level Media Profile support in Presentation</li> </ul>
1.5	October 13, 2015	Simplified Experience structure to simplify generation and processing. These changes are not backwards compatible. Additional support for Supply Chain and CPE use cases. Improved localization.
1.6	December 20, 2016	Incorporated Common Metadata 2.5 features (referenced 2.5 schema) Added support for Immersive video including VARM (Virtual, Augmented and Mixed Reality) and 360 Video Improved image and interactive Digital Asset data Additional support for supply chain use cases
1.7	December 11, 2017	In PictureGroup/Picture, support for multiple image and thumbnail resolutions. And, addition of Picture Purpose(s). Added IMF reference in Presentation. Added external Manifest reference in ExperienceChild and in Inventory. Added ALID reference in ExperienceChild to reference content indirectly. This is used in Bundles to reference bundled content.



Ref: TR-META-MMM Version: v1.13 Date: March 20, 2024

		Added Manifest Source information. Clarified that Clip/@sequence need not be sequential Added versionDescription to support workflow attributes Added AppID to TimedEvent Sequence to enable specific application instances. Note that this reference Experience/App and can also reference CPE-AppData.
1.8	November 1, 2018	References Common Metadata v2.7 Added Source to MediaManifestEdit Added delivery information (including Source) to MediaInventory for full workflow support. Added Purpose to TrackMetadata in Presentation Added Region to PlayableSequence/Clip, AudioClip and ImageClip for localization, such as regional cards Added RelatedExperienceID in ALIDExperienceMap to point to parent objects (e.g., series for season ALIDs). Indicate that when ExternalManifiestID is present but blank, Experience is external, even if Manifest ID is not known.
1.9	December 14, 2019	Added @subProfile to Profile, and ValidatorParameter to provide more flexibility added to support validation of specific configurations.  For consistency in workflow attributes, reference attribute group from Common Metadata. This adds 'timestamp'.  Added support for listing deprecated ALIDs in ALIDExperienceMap.  Older mechanism is still supported.  Added @bonus to ExperienceID in ALIDExperienceMap to allow Bonus in Avails to control Experience mapping (i.e., different Experiences with and without bonus)  Support multiple instances of ContainerReference in Inventory (when multiple containers are needed to create a single track, e.g., Atmos)  Added Container Type and SubType (e.g., "IMF", "2E")  Corrected InventoryMetadata-type/ContainerReference/@type to be optional (correct in schema)  Clarified TextObject referencing.  Added TimedEvent/TextGroupID/@index to align with schema Added Purpose and CardsetSeq to Clip and ImageClip.  Added text Description to TrackMetadataPurpose-type Added InventorySingleTrack-type to reference one track only.  Added support for non-linear playback (branching)
1.10	December 8, 2020	Added timecodes in form hh:mm:ss:ff. Corrected @dropframe encoding to reflect field being a xs:Boolean Added Container and Asset intent (from Common Metadata)



Ref: TR-META-MMM Version: v1.13 Date: March 20, 2024

1.11	December 28, 2021	Many changes were made to Common Metadata Digital Asset Metadata, which are picked up in Inventory-type. See [CM] for these changes. Sequence Parsing added to Container Reference for Image Sequences
1.12	December 17, 2022	Changes were made to Common Metadata Digital Asset Metadata, which are picked up in Inventory-type. See [CM] for these changes. Potential ambiguities were addressed in timecodes, particularly as the relate to Presentations and Playable Sequences. Image references added to Markers.
1.13	March 20, 2024	Changes were made to Common Metadata Digital Asset Metadata, which are picked up in Inventory-type. See [CM] for these changes.  • Clarified language around multiple video tracks (more common with HD and 4K/HDR)'  Added Timed Events (synchronized metadata) to Presentation Resolved use case with ambiguous dub card reference



Ref: TR-META-MMM Version: v1.13 Date: March 20, 2024

#### 1 INTRODUCTION

This specification seeks to enhance the user experience associated with movie and television viewing, while improving supply chain efficiency. The approach taken is to define data models with unambiguous encoding definitions that define the interrelationships between media elements.

This may sound like a small thing, but it isn't. With a modest amount of data, one can move from a collection of miscellaneous video tracks, audio tracks, subtitle tracks, applications, metadata, and text objects to full and rich user experiences. Furthermore, it facilitates building those experiences with the minimum amount of duplication, fewer assets in the supply chain and the most flexibility for the user.

This model defined in this specification applies to the entire distribution workflow from studio publication through consumption by a consumer, although it may be used at any point through the lifecycle.

The model describes the interrelationship between various abstract and physical media components. It is intended to provide considerable flexibility in how content is published while maintaining the authoring intent through the content's distribution path.

Some features of this model are

- The logical relationships between assets are distinguished from their physical form and location making it possible to express a full user experience with relatively simple data.
- Late Binding is supported to minimize the number of assets in the supply chain while maximizing the ability to produce localized or user-customized products.
- Publication of adaptive streaming (e.g., DASH) components is supported to avoid duplicative encoding of stream data.
- Accessibility and language diversity is supported through deterministic default track selection
- Supplemental (value added) material is supported.
- Playback features, such as chapters, are supported

This specification is designed as a resource. Those using this specification may extend the definition with additional data element specific for their needs. Although adopting bodies may choose to constrain this specification for their needs, for interoperability all are highly encouraged to use the data elements exactly as defined.

Media Manifest is part of the Common Metadata family of specifications.



Ref: TR-META-MMM Version: v1.13 Date: March 20, 2024

#### 1.1 Overview

#### 1.1.1 Scope

This specification defines the underlying metadata structure for media presented to a user without defining the presentation itself. The Media Manifest can be used in either a B2B interface, such as between as studio and a streaming site, or in a B2C interface such as found on a tablet or home media player.

This specification also includes a definition of a packaging manifest to convey information about file delivery.

This model is defined such that it can be incorporated into other specifications. As with Common Metadata and other MovieLabs documents, we expect that the model defined here will be adapted for specific applications.

#### 1.1.2 Media Manifest and Package

The Media Manifest architecture has the following data objects

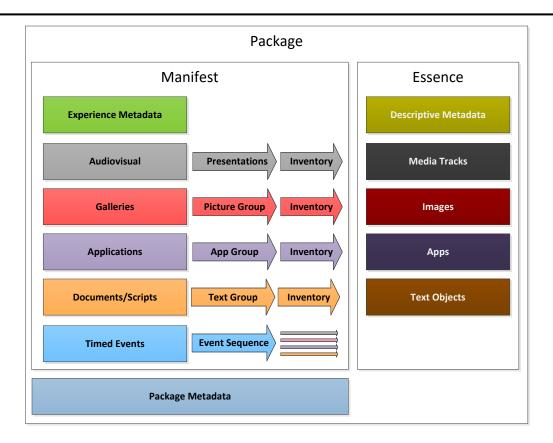
- Compatibility What level of functionality is required to use this document
- Inventory Available media components. This includes metadata. Note that media components can be referenced as part of a package (container) or remotely on the Internet.
- Presentations Set of tracks can be played concurrent; such as, related video, primary audio, commentary audio and subtitles. This includes information about track selection and chapters.
- Playable Sequence Sequences of Presentations with entry and exit points. This is a simple composition playlist allowing video pieces to be strung together (e.g., distribution cards, followed by anti-piracy cards, followed by a main title).
- Image Grouping Which images comprise a gallery
- Experience Defines a collection consisting of one main title, and zero or more supplemental titles, Galleries, interactive applications and text objects (e.g., scripts).

From these components a user experience can be created. A player starts with the Experience and discovers a main title, alternate titles and picture galleries. From this the application can create the user experience including title selection, default track selection, gallery display, chapter selection, and so forth.

The following illustrates the various components specified in this document.



Ref: TR-META-MMM Version: v1.13 Date: March 20, 2024



### 1.1.3 Relationship of Media Manifest to Common Metadata

Media Manifest is an extension to Common Metadata and may be used in conjunction with Common Metadata.

Common Metadata includes elements that cover typical definitions of media, particularly movies and television. Common Metadata has two parts: Basic Metadata and Digital Asset Metadata. Basic Metadata includes descriptions such as title and artists. It describes information about the work independent of encoding. Digital Asset metadata describes information about individual encoded audio, video and subtitle streams, and other media included. Ratings and Parental Control information is described.

Common Metadata is designed to provide definitions to be inserted into other metadata systems. A given metadata scheme, for example, the Entertainment Merchant's Association (EMA) may select element of the Common Metadata to be used within its definitions. EMA would then define additional metadata to cover areas not included in Common Metadata.

## 1.2 Document Organization

This document is organized as follows:

1. Introduction—Provides background, scope and conventions



Ref: TR-META-MMM Version: v1.13

Date: March 20, 2024

- 2. Encoding
- 3. Media Manifest
- 4. Inventory
- 5. Presentations and Playable Sequences
- 6. Picture Groups and Galleries
- 7. Experience
- 8. Delivery Package
- 9. Annex A: Track Selection Process for selecting default tracks

#### 1.3 Document Notation and Conventions

The key words "MUST", "MUST NOT", "REQUIRED", "SHALL", "SHALL NOT", "SHOULD", "SHOULD NOT", "RECOMMENDED", "MAY", and "OPTIONAL" in this document are to be interpreted as described in [RFC2119]. That is:

- "MUST", "REQUIRED" or "SHALL", mean that the definition is an absolute requirement of the specification.
- "MUST NOT" or "SHALL NOT" means that the definition is an absolute prohibition of the specification.
- "SHOULD" or "RECOMMENDED" mean that there may be valid reasons to ignore a particular item, but the full implications must be understood and carefully weighed before choosing a different course.
- "SHOULD NOT" or "NOT RECOMMENDED" mean that there may be valid reasons when the particular behavior is acceptable, but the full implications should be understood and the case carefully weighed before implementing any behavior described with this label.
- "MAY" or "OPTIONAL" mean the item is truly optional; however a preferred implementation may be specified for OPTIONAL features to improve interoperability.

Terms defined to have a specific meaning within this specification will be capitalized, e.g. "Track", and should be interpreted with their general meaning if not capitalized.

Normative key words are written in all caps; e.g., "SHALL".



Ref: TR-META-MMM Version: v1.13 Date: March 20, 2024

#### 1.3.1 XML Conventions

XML is used extensively in this document to describe data. It does not necessarily imply that actual data exchanged will be in XML. For example, JSON may be used equivalently. Adopting bodies should pick one encoding. XML is preferred.

This document uses tables to define XML structure. These tables may combine multiple elements and attributes in a single table. Although this does not align with schema structure, it is much more readable and hence easier to review and to implement.

Although the tables are less exact than XSD, the tables should not conflict with the schema. Such contradictions should be noted as errors and corrected.

#### 1.3.1.1 Naming Conventions

This section describes naming conventions for Common Metadata XML attributes, element and other named entities. The conventions are as follows:

- Names use initial caps, as in InitialCaps.
- Elements begin with a capital letter, as in InitialCapitalElement.
- Attributes begin with a lowercase letter, as in initialLowercaseAttribute.
- XML structures are formatted as Courier New, such as md:ContentID-type
- Names of both simple and complex types are followed with "-type"

#### 1.3.1.2 Structure of Element Table

Each section begins with an information introduction. For example, "The Bin Element describes the unique case information assigned to the notice."

This is followed by a table with the following structure.

The headings are

- Element—the name of the element.
- Attribute—the name of the attribute
- Definition—a descriptive definition. The definition may define conditions of usage or other constraints.
- Value—the format of the attribute or element. Value may be an XML type (e.g., "string") or a reference to another element description (e.g., "See Bar Element"). Annotations for limits or enumerations may be included (e.g.," int [0..100]" to indicate an XML xs:int type with an accepted range from 1 to 100 inclusively)
- Card—cardinality of the element. If blank, then it is 1. Other typical values are 0..1 (optional), 1..n and 0..n.



Ref: TR-META-MMM Version: v1.13 Date: March 20, 2024

The first row of the table after the header is the element being defined. This is immediately followed by attributes of this element, if any. Subsequent rows are child elements and their attributes. All child elements (i.e., those that are direct descendants) are included in the table. Simple child elements may be fully defined here (e.g., "Title", " ", "Title of work", "xs:string"), or described fully elsewhere ("POC", " ", "Person to contact in case there is a problem", "md:ContactInfo-type"). In this example, if POC was to be defined by a complex type defined as md:ContactInfo-type. Attributes immediately follow the containing element.

Accompanying the table is as much normative explanation as appropriate to fully define the element, and potentially examples for clarity. Examples and other informative descriptive text may follow. XML examples are included toward the end of the document and the referenced web sites.

#### 1.3.2 Use of Language

This specification assumes that Devices have a parameter referred to here as System Language. The System Language is the current setting for the Device's interface language, perhaps set by the User. Users may also make independent language preference selections for audio language and for subtitle language.

Language preferences such as System Language are expressed as at least one language tag as per [RFC5646] and included in [IANA-LANG], possibly prioritized as a Language Priority List as per [RFC4647], Section 2.3. The assumed Priority List consists of at least the following language ranges:

- 1) The fully enumerated language tag including region, dialect or any other subtag element. For example, this would be a language tag from System Language, Audio User preference or Subtitle User preference.
- 2) The language tag from the first entry trimmed to the primary language tag, followed by a wildcard '\*' subtag.

For example if the language is "en-GB", the Priority List will be "en-GB, en-\*".

The best language match between a language preference (e.g., System Language) and one or more languages in a list (e.g., language tags in a list of audio tracks) is to be done in accordance with [RFC4647], Section 3.4 "Lookup".

#### 1.3.3 General Notes

All required elements and attributes must be included.

When enumerations are provided in the form 'enumeration', the quotation marks ('') should not be included.



Ref: TR-META-MMM Version: v1.13 Date: March 20, 2024

The term "Device" refers to an entity playing the interactive material specified here. It may be a standalone physical device, such as a Blu-ray player, or it might be an application running on a general purpose computer, a table, phone or as part of another device. The term 'User' refers to the person using the Device.

#### 1.4 Normative References

	T
[CM]	Common Metadata, <u>www.movielabs.com/md/md</u>
[Avail]	Avails, www.movielabs.com/md/avails
[MEC]	Media Entertainment Core, <a href="https://www.movielabs.com/md/mec">www.movielabs.com/md/mec</a>
[QCVocab]	Quality Control (QC) Vocabulary, www.movielabs.com/md/qcvocabulary/
[RFC4646]	Philips, A, et al, <i>RFC 4646, Tags for Identifying Languages</i> , IETF, September, 2006. <a href="https://tools.ietf.org/html/rfc4646">https://tools.ietf.org/html/rfc4646</a>
[RFC5646]	Philips, A, et al, <i>RFC 5646</i> , <i>Tags for Identifying Languages</i> , IETF, September, 2009. <a href="https://tools.ietf.org/html/rfc5646">https://tools.ietf.org/html/rfc5646</a>
[IANA-LANG]	IANA Language Subtag Registry. <a href="http://www.iana.org/assignments/language-subtag-registry">http://www.iana.org/assignments/language-subtag-registry</a>
[ISO639]	ISO 639-2 Registration Authority, Library of Congress. <a href="http://www.loc.gov/standards/iso639-2/">http://www.loc.gov/standards/iso639-2/</a>
[ISO3166-1]	ISO 3166-1:2007 Codes for the representation of names of countries and their subdivisions Part 1: Country codes, 2007.
[ISO3166-2]	ISO 3166-2:2007 Codes for the representation of names of countries and their subdivisions Part 2: Country subdivision code
[ISO3901]	ISO 3901:2001, Information and documentation International Standard Recording Code (ISRC)
[ISO4217]	Currency shall be encoded using ISO 4217 Alphabetic Code. <a href="http://www.iso.org/iso/currency">http://www.iso.org/iso/currency</a> codes list-1
[ISO8601]	ISO 8601:2000 Second Edition, <i>Representation of dates and times, second edition</i> , 2000-12-15.
[TTML]	Timed Text Markup Language (TTML) 1.0, W3C Proposed Recommendation 14 September 2010, <a href="http://www.w3.org/TR/ttaf1-dfxp/">http://www.w3.org/TR/ttaf1-dfxp/</a>
[GTIN]	GS1, General Specification, Version 15 (issue 2), January 2015 (or later), <a href="http://www.gs1.org/gtin">http://www.gs1.org/gtin</a>



Ref: TR-META-MMM Version: v1.13 Date: March 20, 2024

[SMPTE2067-0]	SMPTE 2067-0:2017, Interoperable Master Format – Overview for the SMPTE 2067 Document Suite, DOI: 10.5594/SMPTE.ST2067-50.2018
[SMPTE2067-3]	SMPTE ST 2067-3:2016, SMPTE Standard – Interoperable Master Format – Composition Playlist, 2016. DOI: 10.5594/SMPTE.ST2067-3.2016
[SMPTE2067- 100]	SMPTE ST 2067-100:2014, SMPTE Standard – Interoperable Master Format, Output Profile List

#### 1.5 Informative References

[BP-AVType]	MDDF Encoding Guidance: Audovisual Type and Subtype, BP-CMM-AV, www.movielabs.com/md/practices
[Ad-ID]	Ad-ID advertisement identifier, <a href="http://www.ad-id.org/how-it-works">http://www.ad-id.org/how-it-works</a>
[DASH]	ISO/IEC 23009-1:2011, "Dynamic Adaptive Streaming over HTTP"
[DMedia]	DECE Common File Format and Media Specification, <a href="www.uvcentral.com">www.uvcentral.com</a>
[DOI]	Digital Object Identifier (DOI), www.doi.org
[EIDR-UG]	EIDR 2.0 Registry User's Guide, eidr.org/technology/
[EIDR-ID]	EIDR ID Format, eidr.org/technology/
[MP4RA]	Registration authority for code-points in the MPEG-4 family, <a href="http://www.mp4ra.org">http://www.mp4ra.org</a>
[ISO26324]	ISO 26324:2012, Information and documentation Digital object identifier system
[SMPTE429-7]	SMPTE ST 429-7:2006 – SMPTE Standard – D-Cinema Packaging – Composition Playlist, 2006. DOI: 10.5594/SMPTE.ST429-7.2006
[SMPTE2034-0]	SMPTE 2034-1:2017 – SMPTE Standard – Archive eXchange Format (AXF) – Part 1: Structure and Semantics, DOI: 10.5594/SMPTE.ST2034-1.2014

# 1.6 Using Manifest in Other Specifications

As with all specifications in the Common Metadata family, this specification is designed to be referenced by other specifications. It can be used in whole or in part. Certain features were added to the structure to support partial use of this specification.



Ref: TR-META-MMM Version: v1.13 Date: March 20, 2024

#### 1.6.1 Manifest as Components

The Manifest is designed so that many individual pieces can be individually incorporated into other designs and specifications. For example, the Inventory is a general means of describing and referencing media components and can be used independently. Similarly, one may choose to use Media Manifest, but not File Manifest. This is completely within the intent of the specification.

Some independent uses are not as obvious. For example, one could use Experience, AppGroups, PictureGroups and PlayableSequences, but not use Presentations or Inventory. These are required elements at the MediaManifest level, but there are individual types defined for each of the above for inclusion in other specifications: Experience-type, AppGroup-type, PictureGroup-type, and so forth.

There are specific features designed into the elements to support this model. Most notable is heavy use of referencing objects by identifier (see following section). There are also some options embedded in the elements to support different uses. For example, the Audiovisual element (part of Experience) allows reference to playable media via PresentationID (bypassing PlayableSequence) and PlayableSequenceID. It also allows PlayableSequence to be included inplace for other implementation. It is unlikely any implementation would wish to support all three, so it is recommended that the referencing specification clarify which options are allowed.

#### 1.6.2 Reference by Identifier

To facilitate the standalone usage of major structures, they are referenced by identifier. For example, a Playable Sequence refers to a Presentation by PresentationID, and a Presentation refers to video in Inventory using VideoID.

When multiple Manifest objects are used together, the references are defined in this document. However, that does not preclude the use of external references as long as those references can be resolved.

### 1.6.3 Scope of Identifiers

There are two types of identifier in the Manifest. Local IDs and generalized identifiers.

Local identifiers are defined as md:id-type (see Section 0 for a list of these). These are for referencing from one part of the Manifest to another. The scope is within the Manifest. The exact scope is defined by the author, but generally they must be unique only within the scope of the manifest itself. Implementations that use parts of the Manifest specification will have to define the scope of identifiers that cross from the Manifest-defined part to the custom part.

The manifest uses a general identifier structure for identifiers that are intended as external references. The type md:ContentIdentifier-type includes Namespace, Identifier and an optional Location. Namespace defines the identifier scheme—there is a standard definition in Common Metadata [CM]. Identifier is the identifier itself. Location is a resolvable location reference for



Ref: TR-META-MMM Version: v1.13

Date: March 20, 2024

the identifier, such as the http form of an EIDR ID [EIDR-ID] or DOI [DOI]. In the schema, there can be multiple instances of this triple to allow multiple external identifiers to be used.

General identifiers are assumed to be unique within scope of the identifier scheme (Namespace).

## 1.7 Manifest Update

The Manifest is a single cohesive object. As defined in this specification, it is not possible to update one portion. In general, this is the best practice because it becomes exponentially more difficult to keep a Manifest consistent if individual sections are updated.

We recommend Manifests be updated by replacement. An updated Manifest will have an updated Manifest/@updateNum that indicates that it is the latest version. It is always possible to compare updateNum to determine the more current manifest.

Under carefully controlled circumstances it is possible for a Manifest to include just changes from a previously delivered Manifest. Manifest/@updateDeliveryType must be included and be populated with a string that defines the rule set used for the update. For example, if there was a practice that allowed a localization update, updateDeliveryType could include a string such as 'LocalizationUpdateModel1'.

In general, updates are mapped using identifiers. If a new object is added, it will have a new identifier. If an object is modified the update will have the same identifier as the original. Updates must be applied in the correct order.

Experience/@version can be used uniquely identify a version of an Experience as identified by @ExperienceID. One could supply a Manifest with replacement Experience elements and the recipient could resolve what is more current. This does not support Experience removal. It also requires the recipient to follow references from Experience to other components (e.g., PlayableSequence, PictureGroup, Presentation and Inventory) to determine what is current. I should be assumed that if one of these objects has the same ID as one delivered previously, it is an update. Again, it will be very difficult to do this correctly.

If one carefully manages delivery, one could make the assumption that an object with an ID replaces an object sent earlier with the same ID. For example, if an image is delivered with a particular ImageID, then a new Manifest has another image with the same ImageID, the first one is replaced.

When using selected portions of this specification, it is possible to define application-specific models for updates. In general, versions must be assigned for the smallest granule that can be updated.



Ref: TR-META-MMM Version: v1.13

Date: March 20, 2024

#### 2 ENCODING

This section defines how the XML document elements and attributes are encoded.

#### 2.1 Identifiers

Common Metadata identifiers are used as defined in [CM], Section 2.

The following additional identifiers are used in the Media Manifest:

- ExperienceID Identifies an Experience
- PlayableSequenceID identifies a Playable Sequence
- PictureGroupID identifies a Picture Group
- TextGroupID Identifies a Text Group
- PresentationID identifies a Presentation.
- VideoTrackID, AudioTrackID, SubtitleTrackID Identifies a video, audio or subtitle track from inventory (in its entirety)
- AncillaryTrackID Identifies Ancillary tracks (i.e., those that enhance or supplement another track).
- ImageID Identifies an Image (just the image)
- TextObjectID Identifies a text object
- PictureID Identifies a Picture (Image plus description on its use)
- GalleryID Identifies a Gallery. Reserved for future use.
- TimeSequenceID Identifies a Timed Sequence

#### 2.2 Asset References

It is necessary to reference assets at the file level (e.g., A/V files, audio files, image files) and at the track level (e.g., audio, video, subtitle, etc.).

The exact reference depends on how the assets are packaged and therefore the reference encodings will be appropriate to that packaging.

### 2.2.1 Location (Location-type)

Location-type provides a means of locating assets. Location-type is encoded as a URI with the following constraints:



Ref: TR-META-MMM Version: v1.13 Date: March 20, 2024

- Local files are of the form: <filepath> where <filepath> is the relative path of the physical file. For example, resources/image1.jpg.
- Internet files are of the form <filelocation> where <filelocation> is the full URL for the file. For example,

file://craigsmovies.com/resources/image1.jpg.

Element	Attribute	Definition	Value	Card.
Location-type			xs:anyURI	
	priority	If multiple location references apply, priority indicates preference. Lower values are more preferred. There is no preference indicated for multiple instances with the same value.	xs:nonNegativeInteger	01

### 2.2.2 ContainerReference-type

This provides the means to reference containers, both locally and remotely. It can also indicate if the container is within another container (e.g., a media file within a ZIP file, or an essence file within an IMF Package [ST2067-0].

Element	Attribute	Definition	Value	Card.
ContainerReference- type				
Туре		Type of container, in accordance with [MD], Section 6.2.1.1	xs:string	01
SubType		Additional detail about container format. For example, an IMF Application.	xs:string	0n
ContainerLocation		Location of the Container. Either a network location or a local filename. Each instance is a unique location.	manifest:Location-type	0n
ParentContainer		If the container is contained within another container (e.g., a file within a ZIP file), the ParentContainer element describes the encoding container. This is recursive.	manifest:ContainerReference- type	01
ContainerIdentifier		Identifiers for the Container. Note that this would be an identifier, such as an EIDR ID, not a filename.	md:ContentIdentifier-type	0n



Ref: TR-META-MMM Version: v1.13 Date: March 20, 2024

ContainerIntent	The intent for which the container was created, ancestor assets, and organizations associated with its creation.	md:AssetIntent-type	0n
SequenceParsing	Information about how to interpret a sequence, such as an Image Sequence	md:SequenceParsing-type	01
Length	Length of Container in bytes	xs:nonNegativeInteger	01
Hash	Hash of Container. More than one instance can be included if using different methods.	md:Hash-type	0n

ContainerIdentifier refers to a Container regardless of location. Assuming a player has a means of translating an identifier to a location, this is the preferred method. Namespace is either the identifier scheme as defined in [CM] or other relevant specification. Note that Container/Identifier is used for the location of the identifier, such as an EIDR in URL form [EIDR-ID], and is not the location of the Container.

If ContainerIdentifier is absent or insufficient for locating a container, ContainerLocation provide information. ContainerLocation is encoded as Location-type.

SequenceParsing is used when the container contains a collection of objects that constitute a sequence. For example, in the Video context, a sequence would be an Image Sequence. Image Sequences are generally a collection of image frames where each frame is in its own file.

Length and Hash are intended for file validation, such as when the Inventory is used in conjunction with file delivery.

## 2.2.3 Referencing Tracks

Tracks must be referenced using TrackReference within the track definition in conjunction with an element defined using ContainerReference-type in a manner that is unambiguous and allows the player to locate that track.

The following sections instruct how to reference tracks in various scenarios.

#### 2.2.3.1 <u>TrackReference and TrackIdentifier</u>

TrackReference and/or TrackIdentifier are used to identify tracks regardless of their location. In some cases, they are sufficient. In other cases they must be used in conjunction with ContainerReference.

In containers that support explicit track identification, TrackReference identifies the track. When track is implicit, TrackReference can be excluded. For example, if there is only one track in the container, or there is only one track of the referencing media type then



Ref: TR-META-MMM Version: v1.13

Date: March 20, 2024

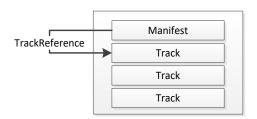
TrackReference may not be necessary. Note that specific use depends on the type of container reference.

If the track is labeled with an identifier, TrackIdentifier contains that identifier. For example, an EIDR manifestation ID can uniquely identify a track.

#### 2.2.3.2 Referencing track collocated with referencing element

If the reference and track are in the same container, TrackReference and/or TrackIdentifier are sufficient.

The following figure illustrates in an internal track reference.

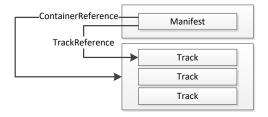


#### 2.2.3.3 Referencing a track within a local Container

When the track is collocated with the Manifest, it can be referenced with a combination TrackReference/TrackIdentifier in conjunction with ContainerReference.

Local containers can be referenced with identifiers, filenames or both. To reference by identifier, use ContainerReference/ContainerIdentifier. To reference by filename use ContainerReference/ContainerLocation.

The following illustration shows ContainerReference (either Identifier or Location) referencing the container. As discussed above, TrackReference or TrackIdentifier is required to identify the Track.

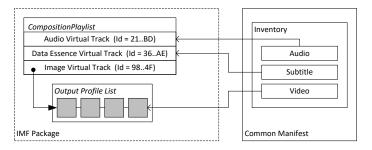


In some conditions, one could avoid the ContainerReference because TrackIdentifier would be unambiguous. However, this would be a limited to containers that allow both containers and tracks to be located by track identifier.

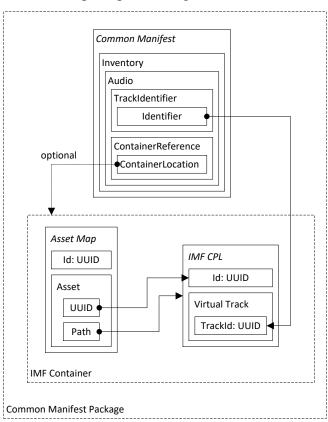
One example of referencing tracks in a container is in Interoperable Master Format (IMF) [SMPTE-2067-0]. Media Manifest would reference virtual tracks.



Ref: TR-META-MMM Version: v1.13 Date: March 20, 2024

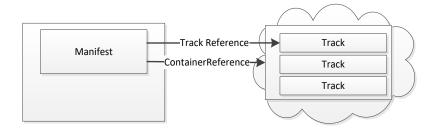


#### A more complete picture might look like this:



#### 2.2.3.4 Referencing a track in an online container

An online container is referenced the same as a local track except ContainerReference/ContainerLocation contains a URL referencing a remote location, or ContainerReference/ContainerIdentifier resolvable to an online location.





Ref: TR-META-MMM Version: v1.13

Date: March 20, 2024

#### 2.2.3.5 Referencing a track in a container within another container

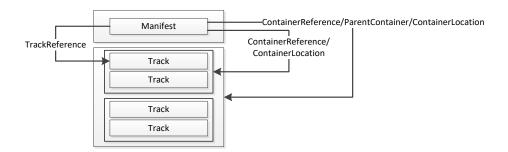
Frequently tracks will be within a container (e.g., a media file) that is itself within another container (e.g., a ZIP file).

ContainerReference is recursive allowing reference to containers within containers ad infinitum. The first reference is the innermost container, with each ParentContainer referring to outer containers.

For example, if referring to an IMF Master Package [IMP] within an Archive eXchange Format (AXF) [SMPTE203-1] Package. ContainerReference/ContainerLocation refers to the AXF file, and ContainerReference/ParentContainer/ContainerLocation refers to the IMP.

As noted above, containers can be referenced by location, identifier or both.

The following illustration shows a track within a container that is in turn within another container. As the structure is recursive, additional outer containers could be referenced as well.



Note that locations can be local or remote. In the above example, the outer container would be referenced online and the inner container would be a local reference (e.g., filename) within the outer container.

#### 2.2.3.6 Combinations

Local and remote references can be mixed; and internal track references and external container references can be mixed.

## 2.3 General Types Encoding

General Types Encoding is as per Common Metadata [CM], Section 3.

#### 2.3.1 Timecode Encoding

Timecode references a specific time in an audio, video or subtitle track.

Timecode-type is identical to md:Timecode-type

	Element	Attribute	Definition	Value	Card.	
--	---------	-----------	------------	-------	-------	--



Ref: TR-META-MMM Version: v1.13 Date: March 20, 2024

Timecode-type				
Timecode		Timecode for referenced point in an associated track.	manifest:TimecodePattern- type	
	dropframe	Is timeframe dropframe used	xs:boolean	01
	format	Format of the timecode.	xs:string	01

manifest:TimecodePattern-type is xs:string with pattern '( $[0-9]+\.[0-9]+)|([0-9]\{2\}:)\{3\}([0-9]\{2\})$ '. This allows timecodes with seconds and fractional sections (e.g., '1234.56') and SMPTE timecode in the form hour:minute:second:frame (e.g., '01:22:33:23').

Timecode as seconds and fractional seconds corresponds with a constrained form of the 'offset-time' syntax (without the metric field) of the media timebase defined in [TTML], Section 10.3.1, and corresponds with the referenced video subtitle and/or audio tracks. The metric is in units of seconds.

In the case of a rounding error that doesn't result in an integer number of frames, the video and/or audio frame(s) that Timecode refers to shall be the next decodable frame after the time in the media referenced by this value. For example, in a 30fps progressive video track, the timecode 0.1 refers to the 3rd frame, and 0.101 refers to the 4th frame.

Note that the in some cases implementations will converted the fixed-point Timecode into floating point prior to performing calculations, potentially introducing rounding errors. Since decoding will round up, it is safest to represent non-integer timecodes with a value less than the precise frame time to ensure the correct frame will be chosen during decoding.

Encoding for @dropframe is as follows:

- 'true'-SMPTE dropframe timecode is used
- 'false' Drop frame is not used

@dropframe in this context does not generally provide useful information. Its use is discouraged unless the use case specifically requires this information. The preferred method for resolving timecode ambiguities is found in PresentationTimeline and SequenceTimeline (see Section 5.1.9). Encoding for @format is as follows:

- 'seconds' timecodes are expressed in seconds (i.e., '([0-9]+\.[0-9]+)' pattern). 'seconds' is the default.
- 'hh:mm:ss:ff timecodes are expressed in frames (i.e., '([0-9]{2}:){3}([0-9]{2})' pattern)

Generally, when 'seconds' is used, time is relative to the beginning of the program (e.g., relative to the beginning of the Presentation [0-based]). When timecode is expressed in frames, it is referencing timecode in a specific track. Timecode format, frame rate, and drop frame values are the same as the referenced track.



Ref: TR-META-MMM Version: v1.13 Date: March 20, 2024

#### 2.3.2 OtherID-type

OtherID-type is a general mechanism to reference an ID. It is defined as md:ContentIdentifier. Although that object has a slightly misleading name (i.e., OtherID-type is more general than just content) its syntax and semantics are the same.

#### 2.3.3 MediaProfile-type

Media Profile is used to define a set of media characteristics of a track. For example, an "HD" profile typically means that resolution ranges from 720p to 1080p and color is defined by ITU Rec.709. Often frame rate and other characteristics are also assumed.

Element	Attribute	Definition	Value	Card.
MediaProfile-type				
Namespace		The namespace that defines the profile.	xs:string	
Profile		Profile within Namepace	xs:string	1n

Namespace can include the following values with the associated definition. Additional values are allowed as long as they will be understood within context.

Namespace	Definition
CFF4CC	Media Profile four character code as defined in [DMedia], Annex B. For example, 'cfsd' and 'cfhd'.
CFFMP	CFF Media Profile name as defined in [DMedia], Annex B. For example, "HD" and "xHD".
Organization-specific (see below)	Profile specific to an organization.

Organization-specific namespaces should use the following form: "org:" <org> where <org> is a unique value for each organization, preferably a domain name. For example, org:craigsmovies.com. If organizations have more than one namespace, Namespace can be extended.

If more than one characteristic needs to be defined, multiple instances of Profile can be used. For example, if the profile is "HD" and the video is high dynamic range, one Profile instance would be "HD" and another Profile instance could be "HDR".



Ref: TR-META-MMM Version: v1.13 Date: March 20, 2024

## 2.4 Simple Types

The following identifier simple types are used in Common Extras. All types are md:id-type:

- PlayableSequenceID-type
- AppGroupID-type
- PictureGroupID-type
- TextGroupID-type
- PresentationID-type
- VideoTrackID-type
- AudioTrackID-type
- SubtitleTrackID-type
- InteractiveTrackID-type
- AncillaryTrackID-type
- ImageID-type
- TextObjectID-type
- PictureID-type
- GalleryID-type
- TimedSequenceID-type



Ref: TR-META-MMM Version: v1.13 Date: March 20, 2024

## 3 MEDIA MANIFEST

The MediaManifest element is the top level definition of a set of Experiences.

Element	Attribute	Definition	Value	Card.
MediaManifest-type				
	ManifestID	Unique identifier for this manifest	md:id-type	01
	updateNum, workflow, etc.	Workflow-related attributes.	md:Workflow-attr	01
	ExtraVersion Reference	A string that describes the version of the extras.	xs:string	01
Compatibility		Version information for determining compatibility.	manifest:Compatibility- type	
Source		Source information about this Manifest— where it came from.	manifest:ManifestSource- type	01
Inventory		Inventory of audio, video, subtitle, image, and interactivity assets, regardless of where they are stored.	manifest:Inventory-type	
Presentations		Groups of tracks that are intended to be played together. Also includes information about chapters and track selection.	manifest:PresentationList- type	
PlayableSequences		Defines ordered sequences of Presentations that are intended to be played together.	manifest:PlayableSequen ceList-type	01
PictureGroups		Collections of related images.	manifest:PictureGroupList -type	01
AppGroups		Collections of interactive applications that perform the same functions, but for different target systems.	manifest:AppGroupList- type	01
TextGroups		Collection of Text Groups.	manifest:TextGroupList-type	01
Experiences		Defines how Playable Sequences, Presentations and PictureGroups are to be presented to a User.	manifest:ExperienceList-type	



Ref: TR-META-MMM Version: v1.13 Date: March 20, 2024

TimedEventSequences	Collection of Timed Event Sequences.	manifest:TimedEventSequ encesList-type	01
ALIDExperienceMaps	Maps ALIDs, typically from Avails, to Experience elements.	manifest:ALIDExperience MapList-type	01

## 3.1 Compatibility and Source

Compatibility and Source provide context on a Manifest—where it came from and how it is encoded.

#### 3.1.1 Compatibility

The Manifest element provides information players can use to determine if they can play this file. The Compatibility element refers to the version of specific to which the XML document was written. Players are expected to know which versions they support.

Note that this is distinct from the information in Inventory/Interactive/Encoding that describes the environment for applications.

Element	Attribute	Definition	Value	Card.
Compatibility-type				
SpecVersion		The version of this specification to which the document was written and is conformant.	xs:string	1n
System		System for which this manifest is intended. If it is compatible with more than one system, there should be more than one instance.	xs:string	0n
Profile		Profile of the Manifest. If the Manifest has been authored to a defined profile, this attribute identifies that profile.	xs:anyURI	
	subProfile	A profile within Profile	xs:anyURI	01
ValidatorParameter		Runtime instruction for a Validator. Acceptable values will be defined in Validator documentation.	md:Terms-type	0n

#### **3.1.2 Source**

Manifest Source provides information about who provided the Manifest. This can include both the Service Provider who generated the Manifest as well as the studio (Licensor) for whom the Manifest was prepared. This construct is useful when rights transfer between licensors and new Manifests are issued.



Ref: TR-META-MMM Version: v1.13 Date: March 20, 2024

In the case where a single Manifest supports multiple licensors (e.g., when there is permission to reuse assets), multiple licensors can be listed. In cases where Licensors have different root ALIDs (i.e., those listed in ALIDExperienceMap), those ALIDs can be associated with the Licensor with the Licensor/ALID element.

#### 3.1.2.1 MainfestSource-type

Element	Attribute	Definition	Value	Card.
ManifestSource-type				
ServiceProvider		Service Provider delivering Manifest	md:OrgName-type	01
Licensor		Licensor for whom the Manifest was created	manifest:ManifestSourceLicensor -type	0n
DeliveryContact		Contact information for this Manifest, typically from a Service Provider.	md:ContactInfo-type	01

#### 3.1.2.2 ManifestSourceLicensor-type

Element	Attribute	Definition	Value	Card.
ManifestSourceLicensor -type			md:OrgName-type (extension)	
ALID		ALID in ALIDExperienceMap associated with this Licensor	md:OrgName-type	0n

#### 3.2 Manifest Subsets

In some instances it is desirable to convey a portion of the Manifest such as the Inventory or a Presentation. Individual such elements are defined in their respective sections.

#### 3.2.1 MediaPresentationManifest

A special case is the definition of a Presentation and all the components necessary to satisfy that Presentation. The MediaPresentationManifest element is defined as PresentationManifest-type. Note that the MediaPresentationManifest is identified by MediaPresentationManifest/Presentation/@PresentationID.



Ref: TR-META-MMM Version: v1.13 Date: March 20, 2024

Element	Attribute	Definition	Value	Card.
PresentationManifest- type				
	updateNum, workflow, etc.	Workflow-related attributes.	md:Workflow-attr	01
Inventory		Inventory associated with the Presentation.	manifest:Inventory-type	
Presentation		A single Presentation.	manifest:Presentation-type	
PictureGroups		Collections of images related to the Presentation (e.g., metadata images).	manifest:PictureGroupList-type	01
TextGroups		Collection of Text Groups.	manifest:TextGroupList-type	01
TimedEventSequences		Collection of Timed Event Sequences.	manifest:TimedEventSequencesList- type	01

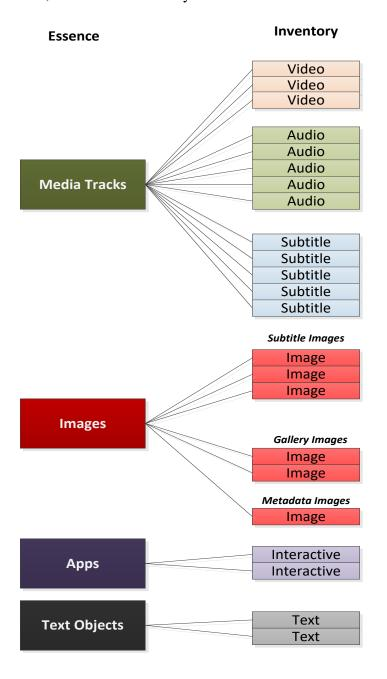


Ref: TR-META-MMM Version: v1.13 Date: March 20, 2024

#### 4 INVENTORY

Inventory is a list of audio, video, subtitle and image elements that comprise the Extras experience.

The following illustrates an inventory. The Inventory references essence that are stored in packages or containers; and are stored locally or online.





Ref: TR-META-MMM Version: v1.13 Date: March 20, 2024

# 4.1 Inventory-type

Inventory-type is defined as follows:

Element	Attribute	Definition	Value	Card.
Inventory-type				
Audio		Description of audio asset.	manifest:InventoryAudio-type	0n
Video		Description of video asset.	manifest:Inventory-type	0n
Subtitle		Description of subtitle asset.	manifest:InventorySubtitle-type	0n
Image		Description of image asset.	manifest:InventoryImage-type	0n
Interactive		Description of Interactive asset	manifest:InventoryInteractive-type	0n
Ancillary		Description of Ancillary asset	manifest:InventoryAncillary-type	0n
Metadata		Basic Metadata or reference to Basic Metadata	manifest:InventoryMetadata-type	0n
TextObject		Text object or reference to text object.	manifest:InventoryTextObject-type	0n
ExternalManifest		Reference to an external Media Manifest, typically referenced from ExperienceChild/ExternalManifestID	manifest:InventoryManifest-type	0n

## 4.1.1 MediaInventory-type

A MediaInventory element based on MediaInventory-type is defined to allow the Inventory to be delivered separately.

Element	Attribute	Definition	Value	Card.
Medialnventory- type			manifest:Inventory-type by extension	
	type	Type of delete operation. There are currently no pre-defined values and may be used bilaterally.	xs:string	01
	reference	Reference information as defined bilaterally.	xs:string	01
	ManifestID	Unique identifier for this manifest	md:id-type	01



Ref: TR-META-MMM Version: v1.13 Date: March 20, 2024

	updateNum, workflow, etc.	Workflow-related attributes.	md:Workflow-attr	01
Compatibility		Version information for determining compatibility.	manifest:Compatibility- type	01
Source		Source information about this Manifest—where it came from.	manifest:ManifestSource- type	01

#### 4.1.2 InventorySingleTrack-type

InventorySingleTrack-type is defined to reference exactly one track. It is identical to Inventory-type, but sequence is replaced by choice, and cardinality is 1.

## 4.2 Inventory Asset Types

The inventory consists of audio, video, subtitles and images.

Each entry consists of metadata based on Common Metadata types corresponding with the type (e.g., md:DigitalAssetAudioData-type for audio), along with an unique ID and information where to find the information.

Note that the inventory identifies compete audio, video and subtitle tracks. Presentations (tracks that play together) are built from these.

## 4.2.1 InventoryAudio-type

Element	Attribute	Definition	Value	Card.
InventoryAudio- type			md:DigitalAssetAudioData- type (by extension)	
	AudioTrackID	Unique identifier for this asset.	manifest:AudioTrackID-type	
CardRef		Reference to a card associated with this audio track. Generally, a dub card.	manifest:InventoryAudioCard Ref-type	01
ContainerReference		The location of a container that holds the track. Note that containers may be within other containers. Multiple instances allowed when multiple containers required to create one track.	manifest:ContainerReference- type	0n



Ref: TR-META-MMM Version: v1.13 Date: March 20, 2024

## 4.2.1.1 InventoryAudioCardRef-type

<u>Used to select which card, typically a dub card, belongs with this audio when selection is ambiguous. For example, when there is more than one audio dub in a given language and each dub has its own dub card.</u>

Element	<u>Attribute</u>	<u>Definition</u>	Value	Card.
InventoryAudioCardRef- type				
<u>VideoTrackID</u>		Video track ID for referenced card	manifest:VideoTrackID-type	choice
<u>ImageTrackID</u>		Image track ID for referenced card	manifest:AudioTrackID-type	
<u>PlayableSequenceID</u>		Playable Sequence ID for reference card (can be multiple cards)	manifest:PlayableSequenceID -type	
ClipID		Clip ID (in Playable Sequence) for referenced card	md:id-type	

## 4.2.2 InventoryVideo-type

Element	Attribute	Definition	Value	Card.
InventoryVideo-type			md:DigitalAssetVideoData- type (by extension)	
	VideoTrackID	Unique identifier for this asset.	manifest:VideoTrackID-type	
ContainerReference		The location of a container that holds the track. Note that containers may be within other containers. Multiple instances allowed when multiple containers required to create one track.	manifest:ContainerReference- type	0n

## 4.2.3 InventorySubtitle-type

Element	Attribute	Definition	Value	Card.
InventorySubtitle-type			md:DigitalAssetSubtitleData- type (by extension)	



Ref: TR-META-MMM Version: v1.13 Date: March 20, 2024

	SubtitleTrackID	Unique identifier for this asset.	manifest:SubtitleTrackID-type	
ContainerReference		The location of a container that holds the track. Note that containers may be within other containers. Multiple instances allowed when multiple containers required to create one track.	manifest:ContainerReference- type	01

### 4.2.4 InventoryImage-type

Images may be distinct images or references to specific frames in a video track.

Element	Attribute	Definition	Value	Card.
InventoryImage-type			md:DigitalAssetImageData-type (by extension)	
	ImageID	Unique identifier for this asset.	manifest:ImageID-type	
ContainerReference		The location of a container that holds the track. Note that containers may be within other containers. Multiple instances allowed when multiple containers required to create one track.	manifest:ContainerReference- type	0n
VideoFrameTimecode		Timecode reference to a particular frame in a Video asset	manifest:Timecode-type	01
	VideoTrackID	Video track from which frame is referenced.	manifest:VideoTrackID-type	
InitialView		For all or a portion of a 360 degree image, the position and orientation of the fixed image within the 360 degree frame.	md:DigitalAssetVideoPicture360 Initial-type	01

When specifying a thumbnail from a 360 video, InitialView specifies the center of the picture and correct orientation; and width and height (from DigitalAssetImageData-type) specify the size of the image. If there is an uneven number of pixels for width or height, the extra pixels come from the right and/or bottom of the original picture relative to the center reference.



Ref: TR-META-MMM Version: v1.13 Date: March 20, 2024

#### 4.2.5 InventoryInteractive-type

Interactive elements may be included. These may define appearance and behavior based on the Media Manifest. Interactive can also be associated applications such as games.

Note that this material is somewhat immature and will develop when use cases are developed.

Element	Attribute	Definition	Value	Card.
InventoryInteractive- type			md:DigitalAssetInteractiveData- type (by extension)	
	InteractiveTrackID	Identifier of this Interactive implementation.	manifest:InteractiveTrackID-type	01
ContainerReference		The location of a container that holds the track. Note that containers may be within other containers. Multiple instances allowed when multiple containers required to create one track.	manifest:ContainerReference- type	0n
ManifestApp		Instance of Media Manifest intended for use as an application.	manifest:InventoryMediaManifest- type	
PictureID		A PictureID referencing a Picture (one or more possibly localized images) that serves as the degenerate case for an application. One of these images is shown when no other application version is playable. Note that it can be localized to Interactive/Language.	manifest:PictureID-type	01

#### 4.2.5.1 <u>InventoryMediaManifest-type</u>

This type is identical with manifest:MediaManifest-type except that, with the exception of Experiences, child elements are optional. For example, Inventory is required in MediaManifest-type, not in InventoryManifest-type.

Child elements referenced with this the Media Manifest contained in the ManifestApp element that are not included as descendents of this ManifestApp refer to the parent Manifest. For example, if an Experience references a PresentationID, the reference applies to a



Ref: TR-META-MMM Version: v1.13 Date: March 20, 2024

Presentation with that ID whether it exists within the ManifestApp or the parent MediaManifest. Note that it is expected that given applications will define conventions that dictate what objects must be included in ManifestApp.

#### 4.2.6 InventoryAncillary-type

Element	Attribute	Definition	Value	Card.
InventoryAncillary- type			md:DigitalAssetAncillaryData- type (by extension)	
	AncillaryTrackID	Identifier of this Ancillary Track	manifest:AncillaryTrackID-type	
ContainerReference		The location of a container that holds the track. Note that containers may be within other containers. Multiple instances allowed when multiple containers required to create one track.	manifest:ContainerReference- type	0n

#### 4.2.7 InventoryMetadata-type

InventoryMetadata-type can contain either Basic Metadata, or reference to Basic Metadata or other metadata. This allows metadata to be specified once in the Manifest and reused across Experiences.

One instance of Basic Metadata may be included in the inventory. Any number of external metadata objects can be referenced through ContainerReference.

InventoryMetadata-type also allows aliases to be created for a Basic Metadata object. These aliases defined localized subsets of Basic Metadata.

At least one instance of ContainerReference or BasicMetadata must be included.

Element	Attribute	Definition	Value	Card.
InventoryMetadata- type				



Ref: TR-META-MMM Version: v1.13 Date: March 20, 2024

	ContentID	Content Identifier for the Basic Metadata included or referenced by this object. ContentID must match BasicMetadata/@ContentID.	md:ContentID-type	
ContainerReferece		Reference to Container containing metadata. One instance for each metadata reference. If BasicMetadata is included, this shall not reference Basic Metadata.	manifest:ContainerReference- type	0n
	type	Type of metadata referenced in ContainerReference	xs:string	01
BasicMetadata		Basic Metadata.	md:BasicMetadata-type	01
Alias		Definition of an Alias ContentID.	manifest:InventoryMetadataAlias- type	0n

The type attribute references the type of metadata referenced in ContainerReference. 'common' shall be used if the referenced metadata is Media Entertainment Core (MEC)[MEC]/Common Metadata. Other values for type are not defined at this time, although they will likely be defined in the future.

#### 4.2.7.1 InventoryMetadataAlias-type

The ContentID alias mechanism is filter for BasicMetadata that results in a new BasicMetadata instance with a subset of LocalizedInfo instances applicable to a given Experience or Audiovisual. The intended use is to include a single Basic Metadata object that contains all localizations worldwide (i.e., LocalizedInfo for all applicable languages and territories). Alias ContentIDs are created (i.e., Alias/@ContentID) for each localized version. The Alias object would then define the languages and regions associated with that alias. For example, a Basic Metadata object might contain English, French, Spanish, Italian and German. The US version would have a unique Alias/@ContentID. Associated with that Alias/@ContentID would be LanguageIncluded instances for English, French and Spanish (i.e., equal to 'en', 'fr' and 'es'). Whenever that alias ContentID is used, LocalizedInfo instances with @language instances equal to 'en', 'fr' or 'es' would be included and @language instances equal to 'it (i.e., Italian) or 'de' (i.e., German) would be ignored. This complex type defines a subset of a BasicMetadata referred to by InventoryMetadata/@ContentID. This Alias is referred to by an Alias/@ContentID.

An Alias/@ContentID uses ContentID formatting, so an alias ContentID is structurally indistinguishable from any other ContentID.



Ref: TR-META-MMM Version: v1.13 Date: March 20, 2024

Aliases can be constrained by language, region, both or neither. The following rules are applied when using Aliased metadata:

- If there are no LocalizedPair instances, Alias/@ContentID is functionally equivalent to ContentID.
- If LocalizedPair instances exist,
  - LocalizedPair/Language and LocalizedPair/Region shall respectively correspond exactly with LocalizedInfo/@language and LocalizedInfo/Region for some instance of LocalizedInfo.
  - o Instances of LocalizedPair shall appear in the same order as their corresponding LocalizedInfo instances in BasicMetadata.

Element	Attribute	Definition	Value	Card.
InventoryMetadataAlias- type				
	ContentID	Alias ContentID defined by this Alias instance.	md:ContentID-type	
LocalizedPair		Language and Region pairs defining which BasicMetadata/LocalizedInfo instances are used.	manifest:InventoryMetadata LocaliedPair-type	0n

Within InventoryMetadataLocalizedPair-type, note that at least one instance of LanguageIncluded or RegionIncluded must be included. Otherwise, the pair could not correspond with a LocalizedInfo.

Element	Attribute	Definition	Value	Card.
InventoryMetadataLocalized Pair-type				
LanguageIncluded		Language corresponding with LocializedInfo/@language to be included in accordance with rules above.	xs:language	01
RegionIncluded		Region corresponding with LocializedInfo/Region to be included in accordance with rules above.	md:Region-type	0n



Ref: TR-META-MMM Version: v1.13 Date: March 20, 2024

4.2.8 InventoryText-type

InventoryText-type can contain or reference text objects. Text may be in a single object, or spread across multiple indexed object. For example, a script may be included in its entirety as a single TextObject with multiple TextString instances containing individual paragraphs. A TextObjectID would reference the entire script and TextObjectID plus an @index value would reference a paragraph. Alternatively, each paragraph could be its own TextObject. Note that Timed Events can reference entire Text Objects, or specific indexed TextString string.

Element	Attribute	Definition	Value	Card.	
InventoryTextObject- type					
	TextObjectID	Unique identifier for the text object	md:TextD-type		
	language	Language of text objects	xs:language	01	
ContainerReference		Reference to Container containing text. Multiple instances allowed when multiple containers required to create one track.	manifest:ContainerReferen ce-type	1n	Choice
SubtitleID		Subtitle Track ID for track that contains the referenced object.	manifest:SubtitleTrackID- type		
	time	Begin time of subtitle object. This matches format of the referenced subtitle track (e.g., <timeexpression for="" td="" ttml)<=""><td>xs:string</td><td>01</td><td></td></timeexpression>	xs:string	01	
TextString		Text	xs:string		
	index	Unique index of text object. Index values must increase from one TextObject to the next.	xs:integar	01	

Note that some text does not encode well in xs:string. It is strongly recommended that CDATA be used instead of HTML '&' codes. For example, '<[!CDATA[Up & Down]]>' instead of 'Up &amp; Down'.

## 4.2.9 InventoryManifest-type

Used to reference external Media Manifest files. External Media Manifest files are typically referenced in Experience/ExperienceChild/ExternalManifestID.



Ref: TR-META-MMM Version: v1.13 Date: March 20, 2024

Element	Attribute	Definition	Value	Card.
InventoryManifest- type				
	ManifestID	Manifest ID associated with external Media Manifest	md:id-type	
ContainerReference		Reference to Container containing Manifest.	manifest:ContainerReference- type	



Ref: TR-META-MMM Version: v1.13 Date: March 20, 2024

#### 5 PRESENTATIONS AND PLAYABLE SEQUENCES

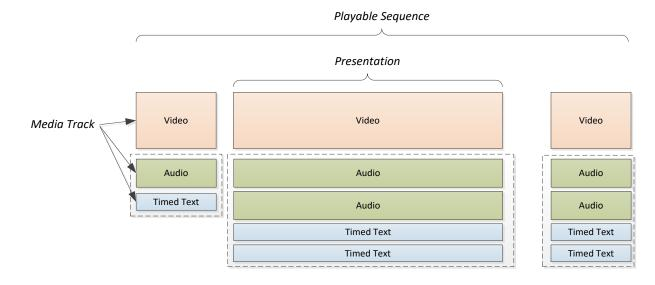
Presentations and Playable Sequences together define what audiovisual material can be played.

Presentations describe audio, video and subtitles that are played together simultaneously. A Presentation is a playable unit and in many cases it plays alone.

In some instances it is desirable to chain together Presentations. For example, for regional pre-roll video such as anti-piracy cards, one would play the cards before the main title. Playable Sequences indicate which Presentations are played in sequence. In summary:

- Media Track Track containing media essence.
- Presentation Tracks that can be played together (timed).
- Playable Sequence Presentations that are played in sequence.

A Playable Sequence consisting of three Presentations is illustrated here.

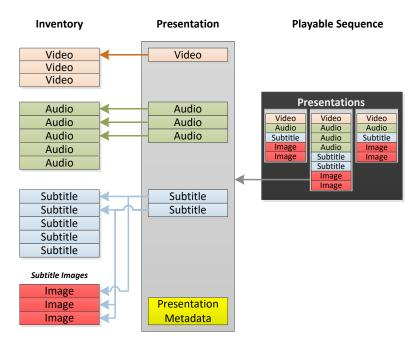




Ref: TR-META-MMM Version: v1.13

Date: March 20, 2024

Playable Sequences reference Presentations which reference the Inventory. This is illustrated below. Note that the Inventory references the actual media tracks.



#### 5.1 Presentation

The Presentation element provides information which tracks are intended to be played together. They are assumed to be of the same edit. Presentations include tracks that are typically played together as part of a feature, such as video, audio and subtitle tracks. Presentations also contain alternative material, such as commentary audio tracks and ancillary tracks.

The Presentation element also provides information to assist a Device and User selecting tracks in accordance with direction from the content creator. Included are track priority and which audio and subtitle language pair is preferred based on the language preferences. These data are used in conjunction with data in Inventory.

See *Section Annex A. Track Selection Process* for information on expected interpretation of these data for the purpose of default track selection.

#### 5.1.1 PresentationList-type

A Presentation-List contains a set of Presentations.

Element	Attribute	Definition	Value	Card.
PresentationList-type				
Presentation		A Presentation	manifest:Presentation-type	1n



Ref: TR-META-MMM Version: v1.13 Date: March 20, 2024

#### 5.1.2 Presentation-type

A Presentation contains references to all tracks that can play together; that is, all tracks that have been encoded such that a player can play them simultaneously.

Within the Presentation, tracks can be further subdivided into tracks that should be played together. Tracks may appear in more than one TrackMetadata instance. For example, it is likely the video track will appear in TrackMetadata with primary audio and normal subtitles, and also in TrackMetadata for commentary audio/subtitles. See TrackMetadata-type for more detail.

LanguagePair and Chapters apply across all TrackMetadata

Element	Attribute	Definition	Value	Card.
Presentation-type				
	PresentationID	Presentation identifier	manifest:PresentationID-type	
TrackMetadata		Set of tracks that can be played together.	manifest:TrackMetadata-type	1n
LanguagePair		Defines which audio language and subtitle language are paired with a System Language. Each instance SHALL have a SystemLanguage element. With a unique language.	manifest:ContainerLanguageP air-type	0n
Chapters		Chapter stop definitions	manifest:ChapterList-type	0n <sup>1</sup>
Markers		Marker definitions	manifest:MarkerList-type	01
TimedEvents		Timed Event definitions	manifest:TimedEventList-type	<u>01</u>
IMFRef		Reference to an IMF CPL that corresponds with this Presentation.	manifest:PresentationIMFRef- type	01
PresentationTimeline		Timeline (timecode) adjustments within the Presentation.	manifest:PresentationTimeline -type	01

A Presentation element defined Presentation-type is included in the schema.

#### 5.1.3 TrackMetadata-type

TrackMetadata-type defines tracks that are associated with each other for the purposes of playback. They must be synchronized, the same length and play in meaningful combinations.

\_

<sup>&</sup>lt;sup>1</sup> This should be 0..1, not 0..n. However, it is preserved as-is for backwards compatibility. Only one instance of Chapters should exist.



Ref: TR-META-MMM Version: v1.13 Date: March 20, 2024

This allows a player to determine which tracks should be played together. Within an element of this type, any audio track is associated with any video track and any subtitle track; and any subtitle track is associated with any video track and any audio track. Note that track synchronization and compatibility is outside the scope of this specification.

For example, all video, audio and subtitle track relating to the main program, regardless of CODEC and language would be in the same element. However, commentary audio and subtitle tracks would be in a separate element. A TrackMetadata instance would not include both a 'primary' audio track and a 'commentary' subtitles track that are not intended to be played together. A Device would know from this structure which subtitle track to play with a commentary audio track.

TrackMetadata includes chapter information and LanguagePair (for default track selection). Chapters apply to all tracks in the group.

Also in included in TrackMetadata is additional information to assist with default track selection. Specifically, LanguagePair elements include information about which tracks language combinations the author recommends for a given a System Language.

Exactly one instance of TrackMetadata SHALL have TrackSelectionNumber='0'.

Element	Attribute	Definition	Value	Card.
TrackMetadata-type				
TrackSelectionNumber		A Track Selection Number assigned to the group of tracks that belong to the same type, such as normal or commentary tracks.	xs:nonNegativeInteger	
VideoTrackReference		Track Reference to a Video track in Inventory.	manifest:VideoTrackReference- type	0n
AudioTrackReference		Track Reference to an Audio track in Inventory.	manifest:AudioTrackReference- type	0n
SubtitleTrackReference		Track Reference to a Subtitle track in Inventory.	manifest:SubtitleTrackReference- type	0n
AncillaryTrackReference		Track Reference to an Ancillary track in the Inventory	manifest:AncillaryTrackRefence	0n
Purpose		Intended use of track combinations	manifest:TrackMetadataPurpose- type	01

It is strongly Earlier versions of this document recommended that at most one video track canshould be included in a Presentation. -This is a simplifying assumption. Alternatewas written



Ref: TR-META-MMM Version: v1.13 Date: March 20, 2024

before 4K and HDR. The new recommendation is to include video must be that differ by resolution and/or dynamic range in a separatethe same Presentation. Exceptions must be carefully evaluated. Normatively, only one video track is allowed unless a specific exception is given in a referencing specification.

Within AudioTrackReference and SubtitleTrackReference, the priority attribute is the relative priority of the track. A smaller number is a higher priority, with '1' being the highest priority.

Within a TrackMetadata-type instance, each VideoTrackReference/priority child SHALL be unique.

Within a TrackMetadata-type instance, each AudioTrackReference/priority child SHALL be unique.

Within a TrackMetadata-type instance, each SubtitleTrackReference/priority child SHALL be unique.

Each TrackSelectionNumber represents a selection of tracks that belong to the same type. For example, primary audio tracks and normal subtitle tracks are associated with TrackSelectionNumber ='0', director's commentary audio tracks and subtitle tracks are associated with TrackSelectionNumber ='1', and so on. Generally speaking, a non-zero TrackSelectionNumber is only used when distinct audio tracks have their own subtitles.

Audio tracks of type 'primary' and subtitle tracks of Type 'normal' SHALL be associated with TrackSelectionNumber='0'.

AudioTrackReference and SubtitleTrackReference elements, lists the track priority order for all video, audio and subtitle tracks associated with the TrackSelectionNumber. All tracks within TrackMetadata of a particular type (i.e., audio, video, subtitle) associated with a lower TrackSelectionNumber are higher priority than all tracks of that same type associated with a higher TrackSelectionNumber.

The priority attribute is used to specify priority order amongst equivalent tracks. For example, given multiple AudioTrackReference instances that reference primary English tracks with different CODECs, the preferred order of these tracks would be indicated by the priority attributes, with the most preferred track having priority='1'. If there are multiple instances of SubtitleTrackReference elements for equivalent tracks with different Track/FormatTypes (Text or Image), authors can specify which FormatType has higher priority using the priority attribute. Within a TrackMetadata instance, Priority is unique across all audio tracks and is unique across all subtitle tracks.

Note that CFF currently only allows one video track, so it is not meaningful to have more than one VideoTrackReference.

TrackMetadataPurpose is used to clarify the purpose of track groupings within TrackMetadata. If tracks are grouped for purposes of encoding (e.g., 4K/HDR and immersive audio), EncodingIntent is used. Generally, EncodingIntent does not apply when



Ref: TR-META-MMM Version: v1.13 Date: March 20, 2024

TrackSelectionNumber='0'. Vocabulary is not controlled although it might be in the future. WorkType and WorkTypeDetail are used to indicate the content of the tracks. This is intended as guidance to find full details are in the track description. For example, if WorkType is 'Supplemental', it is generally a commentary with details in Audio/Type and Audio/People. Card details are found in Video/CardSetList. 'Supplemental' should be used for commentary tracks. 'Rating', 'Dub' or 'Antipiracy' should be used for cards.

# 5.1.3.1 <u>AudioTrackReference-type, VideoTrackReference-type, AncillaryTrackReference-type, and TrackMetadataPurpose-type</u>

AudioTrackReference-type, VideoTrackReference-type and SubtitleTrackReference-type allows audio, video and subtitle tracks, respectively, to be both referenced and grouped into Adaptation Sets for adaptive streaming.

There are two forms of these elements. In the first form, a single track is referenced. In this form, there is exactly one track identifier element.

The other form is for adaptive streaming, and the TrackReference refers to an adaptation set. In this case, a TrackID instance is included for each Representation in the adaptation set. Note that one must examine the metadata in the Inventory to determine which Representation has the desired characteristics (e.g., bitrate). See Section 5.1.6 for more information on Adaptive Streaming.

In both forms, the priority may be included for use in the default track selection process.

Element	Attribute	Definition	Value	Card.
AudioTrackReference- type				
	priority	Relative priority of this track. Used in default track selection.	xs:positiveInteger	01
AudioTrackID		The AudioTrackID references audio tracks in the Inventory.	manifest:AudioTrackID-type	1n
AdaptationSetID		If included, identifies the Adaptation Set to which the Tracks belong. Reserved for future use.	md:id-type	01
TrackProfile		Media Profile or other profile associated with this track. One instance is included for each profile namespace.	manifest:MediaProfile-type	0n



Ref: TR-META-MMM Version: v1.13 Date: March 20, 2024

Element	Attribute	Definition	Value	Card.
VideoTrackReference- type				
	priority	Relative priority of this track. Used in default track selection.	xs:positiveInteger	01
VideoTrackID		The VideoTrackID references video tracks in the Inventory.	manifest:VideoTrackID-type	1n
AdaptationSetID		If included, identifies the Adaptation Set to which the Tracks belong. Reserved for future use.	md:id-type	01
TrackProfile		Media Profile or other profile associated with this track. One instance is included for each profile namespace.	manifest:MediaProfile-type	0n

Element	Attribute	Definition	Value	Card.
SubtitleTrackReference- type				
	priority	Relative priority of this track. Used in default track selection.	xs:positiveInteger	01
SubtitleTrackID		The SubtitleTrackID references subtitle tracks in the Inventory.	manifest:SubtitleTrackID-type	1n
AdaptationSetID		If included, identifies the Adaptation Set to which the Tracks belong. Reserved for future use.	md:id-type	01
TrackProfile		Media Profile or other profile associated with this track. One instance is included for each profile namespace.	manifest:MediaProfile-type	0n

	Element	Attribute	Definition	Value	Card.	
--	---------	-----------	------------	-------	-------	--



Ref: TR-META-MMM Version: v1.13 Date: March 20, 2024

AncillaryTrackReference -type				
	priority	Reserved for use specific to the type of Ancillary track used	xs:positiveInteger	01
AncillaryTrackID		The AncillaryTrackID references ancillary tracks in the Inventory.	manifest:AncillaryTrackID- type	1n
AdaptationSetID		If included, identifies the Adaptation Set to which the Tracks belong. Reserved for future use.	md:id-type	01
TrackProfile		Media Profile or other profile associated with this track. One instance is included for each profile namespace.	manifest:MediaProfile-type	0n

Element	Attribute	Definition	Value	Card.
TrackMetadataPurpose- type				
EncodingIntent		Describes encoding intent when tracks are grouped around a particular encoding goal or packaging.	xs:string	01
WorkType		WorkType in accordance with [CM], Section 4.1. WorkType indicates the content of the tracks.	xs:string	01
WorkTypeDetail		WorkTypeDetail in accordance with [CM], Section 4.1. WorkType provides additional information about the content of the tracks.	xs:string	0n
Description		Text description or designation of purpose	xs:string	01

## 5.1.4 ContainerLanguagePair-type

ContainerLanguagePair-type allows the author to specify audio and subtitle track pairs based on a User's System Language.



Ref: TR-META-MMM Version: v1.13 Date: March 20, 2024

A User preference for System Language does not always imply audio and subtitle tracks of the same language. For example, in some cases the best choice for a Japanese viewer would be Japanese language audio and no subtitle. In other cases, the best choice would be an English audio track and a Japanese subtitle.

Presentation/AudioReference and Presentation/SubtitleReference refer to a subset of tracks in Inventory/Audio and Inventory/Subtitle respectively. ContainerLanguagePair-type further constrains the track list by selecting tracks by language. That is, LanguagePair refers only to audio tracks where Inventory/Audio/Language equals AudioLanguage and to subtitle tracks where Inventory/Subtitle/Language equals SubtitleLanguage.

Element	Attribute	Definition	Value	Card.
ContainerLanguagePair- type				
SystemLanguage		The language scope for which the Language Pair applies. For example, if this element is 'en-US' then the Language Pair element applies to English spoken in the United States.	xs:language	
AudioLanguage		Author recommended audio language for given SystemLanguage	xs:language	
SubtitleLanguage		Authore recommended subtitle language for given SystemLanguage	xs:language	

Within the set of LanguagePair elements, each LanguagePair element SHALL have a unique value in SystemLanguage.

#### 5.1.5 Chapter and Marker Metadata

Chapters and Markers represent time events in a Presentation.

#### 5.1.5.1 **Chapters**

An audiovisual stream may be divided into chapters. The assumption is that a use may skip between chapters or jump to a chapter based on a list.

In an audiovisual stream, chapters are referenced to video and are timed or referenced to a specific video frame. Audio chapters are time referenced to the beginning of the audio.

It is best practice to encode audio and video to allow jumps to chapter starts.

Chapter start times are assumed against audiovisual stream of the same edit. A video with parts added or removed, such as a director's cut will have different chapter start times than the theatrical cut. This generally applies to Supplemental Material.



Ref: TR-META-MMM Version: v1.13 Date: March 20, 2024

The challenge in defining chapters is referencing the correct frame. Depending on how the video is encoded, the time reference can be different.

Chapter metadata identifies the locations within a track where chapters begin. Each chapter has a numerical index and an entry point that defines where the chapter starts.

Note that Chapters are defined against a Presentation rather than PlayableSequence. Although this is less general, it greatly simplifies the Chapter implementation.

Element	Attribute	Definition	Value	Card.
ChapterList-type				
Chapter		Chapter entry point descriptor	manifest:Chapter-type	1n

Chapter elements in ChapterList-type SHALL be in chapter order.

Element	Attribute	Definition	Value	Card.
Chapter-type				
	index	Chapter index.	xs:integer	
EntryTimecode		Entry point for chapter start.	manfiest:Timecode-type	
DisplayLabel		Displayable text on a per-language basis for the chapter	xs:string	0n
	language	Language of DisplayLabel. Must be included in all DisplayLabel elements if more than one DisplayLabel element is included. Matching is in accordance with Section 4.1.5.1 Use of Language	xs:language	01
ImageID		Reference to a chapter image.	manifest:ImageID-type	0n
	language	Language of image referenced by ImageID. Must be included in all ImageID elements if more than one ImageID element is included and there is language-specific text in the image (i.e., burned in text).	xs:language	01

The index attribute is a number starting with 0 and increasing monotonically for each subsequent chapter.



Ref: TR-META-MMM Version: v1.13

March 20, 2024

Date:

# 5.1.5.2 Markers

A Marker is a named event associated with time in the Presentation timeline. Examples of Markers include 'first frame of end credits' and 'first frame of dubbing credits'. Markers are represented by a timecode with frame-level accuracy and a label that describes the Marker.

The preferred list of Marker labels is found in the Interoperable Master Format (IMF) Composition Playlist (CPL) Marker Label definition [SMPTE2067-3], Section 6.14.1.2. If @namespace is not specified, these markers are the default.

When using markers for ad insertion, the following are applicable: FFCB (First Frame Commercial Black), LFCB (Last Frame Commercial Black), FPCI (Fixed Point Candidate Insertion), FFCO (First Frame Candidate Overlay), and LCFO (Last Frame Candidate Overlay). Ads can be inserted following the frame that precedes FFCB or FPCI. If there are commercial blacks, playback resumes with the frame following LFCB. Overlays can start no earlier than FFCO and end no later than LFCO.

Element	Attribute	Definition	Value	Card.
MarkerList-type				
Marker		Marker descriptor	manifest:Marker-type	1n

Marker elements in MarkerList-type SHALL be in chapter order.



Ref: TR-META-MMM Version: v1.13 Date: March 20, 2024

Element	Attribute	Definition	Value	Card.
Marker-type				
Timecode		Timecode of marker	manfiest:Timecode-type	
DisplayLabel		Displayable text on a per- language basis for the Marker	xs:string	0n
	language	Language of DisplayLabel. Must be included in all DisplayLabel elements if more than one DisplayLabel element is included. Matching is in accordance with Section 4.1.5.1 Use of Language	xs:language	01
Label		Label of Marker.	xs:string	
	namespace	Namespace of Label. If absent, 'IMFCPL' is assumed.	xs:string	01
ImageID		Reference to a chapter image.	manifest:ImageID-type	0n
	language	Language of image referenced by ImageID. Must be included in all ImageID elements if more than one ImageID element is included and there is language-specific text in the image (i.e., burned in text).	xs:language	01

@namespace is encoded as follows:

• 'IMFCPL' – [SMPTE2067-3] Marker Label. Note that ST 2067-3 labels are a superset of Digital Cinema CPL markers labels [SMPTE429-7].

When images are used with Markers, they are assumed to apply to the time of the marker. In some context, the image can apply to the period of time windowed by the marker and a subsequent marker. For example, if the maker is FFDL (first frame of distribution logo), the image would apply from FFDL to LFDL (last frame of distribution logo).

## 5.1.6 Presentations and Adaptive Streaming

For Adaptive Streaming, TrackReference allows multiple TrackIDs. Each TrackID is reflects a Representation (defined here). The specific information on the Representation is found in the Inventory.

The Presentation structure supports Adaptive Streaming as follows. This was developed with MPEG DASH [DASH] as the primary model, although other models should work.



Ref: TR-META-MMM Version: v1.13

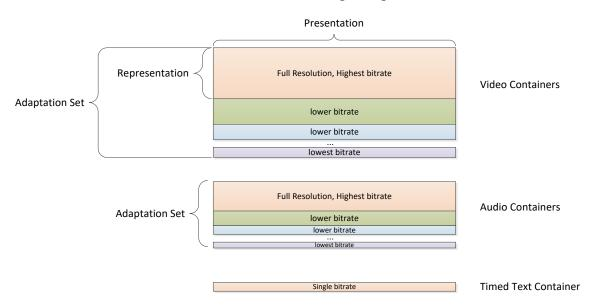
Date: March 20, 2024

In Adaptive Streaming, some combination of player and server logic switches between tracks with different bitrates in response to fluctuations in the actual bandwidth available from server to player. Adaptive Streaming requires a collection of tracks that are essentially the same except for encoding parameters, with the most essential parameter being bitrate.

The following terminology is used

- Representation is a single encoding of a track. There is a bitrate associated with this track.
- An Adaptation Set is a collection of Representations. Each Representation encodes the same content, but with different encoding parameters, particularly bitrate.

Following is an illustration of a Presentation with one video track, one audio track and one subtitle track. The video and audio tracks have multiple Representations

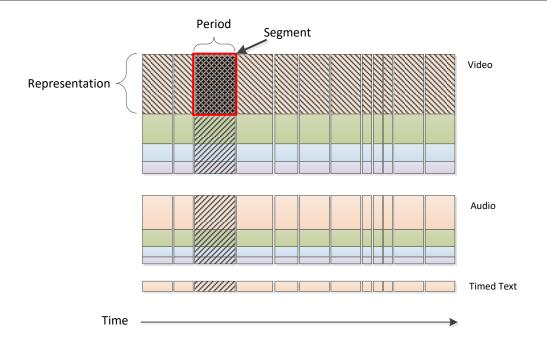


The model supports adaptively streaming video, audio and subtitles. Typically only video has multiple Representations, less frequently audio will have multiple Representations and only rarely will subtitles/timed text have multiple Representations.

Also implicit in DASH is the concept of time Periods. Representations are divided into segments corresponding to the same Periods. It is important that the tracks be constructed such that the segments align. Segment definition is outside the scope of this document. The tracks above are illustrated with segments. The red box pointed to by "Segment" is a single video segment (one time Period for one Representation).



Ref: TR-META-MMM Version: v1.13 Date: March 20, 2024



#### 5.1.7 Ancillary Track Model

Ancillary Tracks are tracks that are not playable, but provide additional information for other tracks. All Ancillary tracks are bound to a specific track audio, video, subtitle track in the same Presentation. Although no use case is currently identified for the use of Ancillary Tracks for images and interactive, they may be used in this context.

Players that do not know how to interpret an Ancillary Track are expected to ignore that Ancillary Track.

Ancillary Track Metadata is defined in [CM], particularly Section 5.2.12.

#### 5.1.8 IMF Reference

An Interoperable Master Format (IMF) Composition Playlist (CPL) [SMPTE2067-3] can define conformed media tracks corresponding with a Presentation. The Presentation/IMFRef provides the means to reference such as CPL from the Presentation object.



Ref: TR-META-MMM Version: v1.13 Date: March 20, 2024

Element	Attribute	Definition	Value	Card.
PresentationIMFRef-type				
CPLID		UUID for the Composition Playlist (CPL) associated with the Presentation, as defined in [SMPTE2067-3]	xs:string	
OPLID		UUID for an applicable Output Profile List (OPL), if any, as defined in [SMPTE2067-100]	xs:string	0n
ContainerReference		Reference to the IMF Container	manifest:ContainerReference	01

#### 5.1.9 Presentation Timeline

PresentationTimeline-type defines timecodes for the Presentation and allows individual tracks to be conformed to that timeline.

@framerate, @multiplier, @dropframe, and @format, when present, specify the characteristics of the timecodes that will be used in the Presentation timeline. If these do not match the characteristics of the timecodes in tracks, those tracks must be mapped to timecodes with these characteristics.

PresentationStart represents the offset from zero-based time that is encoded in the Presentation's tracks. When PresentationStart is present, it indicates the start timecode of the conformed set of tracks.

If absent, PresentationStart corresponds with the start of the program in the media tracks, typically zero or one hour. If this is ambiguous, PresentationStart should be used.

Presentation-relative timecodes such as found in Chapters and Markers should be relative to StartTimecode for frame-encoded timecodes. Media time is relative to PresentationTime, so time-encoded timecodes (i.e., seconds.milliseconds) should be zero-based relative to PresentationTime.

Note that PresentationStart is intended address content encoded with hour-based timecodes (i.e., start timecode of tracks start with 01:00:00:00), while still allowing markers to be expressed in media time.

AudioTrackStart, VideoTrackStart, and SubtitleTrackStart instances are used to 1) avoid ambiguity of track start time, and 2) to allow for simple conform of tracks. Start times are the timecode within individual tracks that correspond with PresentationStart. By default, track start values correspond with the start of program in the track.



Ref: TR-META-MMM Version: v1.13 Date: March 20, 2024

If a track start is different from PresentationStart, timecodes in the track are adjusted by the difference. For example, if PresentationStart is one hour, and VideoTrackStart is zero, then one hour is added to timecodes within the video track. If PresentationStart is zero and VideoTrackStart is one hour, then one hour is subtracted from timecodes in the video track.

Note that track starts are offsets and there need not be a frame or event with that exact timecode.

Element	Attribute	Definition	Value	Card.
PresentationTimeline- type				
	framerate	Frame rate. Same as DigitalAssetVideo-type/FrameRate in [CM] Section 5.2.6 (without attributes)	xs:int	01
	multiplier	Same as DigitalAssetVideo- type/Framerate/@multiplier in [CM] Section 5.2.6	xs:string	01
	dropframe	Same as Timecode- type/@dropframe. See Section 2.3.1.	xs:boolean	01
	format	Same as Timecode-type/@format. See Section 2.3.1.	xs:string	01
PresentationStart		Start time for Presentation timeline	manifest:Timecode-type	01
AudioTrackStart		Offset for audio tracks relative to PresentationStart	manifest:Timecode-type	0n
	audioTrackID		manifest:AudioTrackID-type	
VideoTrackStart		Offset for video tracks relative to PresentationStart	manifest:Timecode-type	0n
	videoTrackID		manifest:VideoTrackID-type	
SubtitleTrackStart		Offset for subtitle tracks relative to PresentationStart	manifest:Timecode-type	0n
	subtitleTrackID		manifest:SubtitleTrackID-type	



Ref: TR-META-MMM Version: v1.13

Date: March 20, 2024


## 5.2 Playable Sequences

The Presentation is the minimum unit of playback from the perspective of a User. A Playable Sequence references one or more Presentations in sequence.


#### 5.2.1 Playable Sequences Use Cases

Playable Sequences supports pre-roll or post-roll material unique to a region. In this case, the main title is a Presentation and each pre- and post-roll segment is its own Presentation. For each region, there is a Playable Sequence consistent with the pre-roll Presentation for that region and the main title Presentation.

The following picture illustrates how four distinct Presentations are chained into Playable Sequences suitable for UK and US playback.



Playable Sequence allows the specification of entry and exit timecodes within a Presentation. Usage examples include extracting specific clips from a main title or to extract specific sections for pre-roll or post-roll. These are illustrated below. 'In' and 'Out' are encoded as EntryTimecode and ExitTimecode respectively.





Ref: TR-META-MMM Version: v1.13

Date: March 20, 2024

This use case allows a period of black and silence between clips. That is, clips need not be played with the first frame of one clip immediately following the last frame of the previous clip.

Another use case supports support edits, such as a Theatrical Cut and a Director's Cut. In this case, clips would be played such that clips are played with no gaps (i.e., video plays frame-to-frame and audio plays continuously). This is referred to as seamless chaining. If the seamless attribute is 'true' for given clip it is intended to be played immediately following the previous clip.

#### 5.2.1.1 Language-specific Substitutions (Dub Cards)

In some instances, a different Clip is played based on which audio language is selected for playback. Note that there are no provisions to select Clips based on selected subtitle language. The primary use case is dub cards that contains credits for a given language audio track. The credits displayed must coincide with the language selected. For example, if the audio language is French, the French dub cards should play.

When there are dub cards, the Clip with the language associated with the playing audio track is chosen from a set of Clips. These Clips (i.e., Clip or ImageClip) all have the same @sequence attribute and the @audioLanguage attribute containing the same value as Inventory/Audio/Language associated with the audio track being played. Note that image and video Inventory metadata (i.e., an instance of Inventory/Video/Language or Inventory/Image/Language) should also include the correct Language; although the @audioLanguage attribute takes precedence over these. The reason is that audioLanguage is an exact match, while the others could require language tag matching.

#### 5.2.2 Chapters, Timelines and Playable Sequences

When Presentations are sequenced using Playable Sequences, they must construct a complete chapter list correctly. Chapter times in each Presentation must remain at the same point in that Presentation. The full chapter list is constructed from the chapter list in each Presentation in sequence.

A Playable Sequence is a concatenation of Presentations that each has its own timeline. There is no defined concept of a timeline for the end result. It is at the discretion of the player whether it wishes to provide an end-to-end timeline. For example, if a player displayed a progress timeline, it would likely add the total time of all clips in the playable sequence and add any inter-clip delays to create a total time. As playback proceeded through the clips, the current time would be the accumulated time through all clips to that point. One variation is to only provide timelines for individual clips or, if applicable, a collection of clips played with seamless chaining.



Ref: TR-META-MMM Version: v1.13 Date: March 20, 2024

#### 5.2.3 PlayableSequenceList-type

A Playable Sequence List contains multiple PlayableSequence elements.

Element	Attribute	Definition	Value	Card.
PlayableSequenceList- type				
PlayableSequence		A Playable Sequence. The order of Playable Sequence elements defines the order of playback.	manifest:PlayableSequence- type	1n

#### 5.2.3.1 PlayableSequence-type

The Playable Sequence allows Presentations and images to be chained together into a final viewable video.

This can be used both in the modes where the last frame of one clip continues without hesitation into the first frame of the next clip, and where there may be a period of blank screen and silence between clips. That latter is assumed across all implementations. The former might not be supported in some environments. Individual systems must define their own specific constraints; however, changes in resolution, frame rate, encryption keys and other decoding parameters might occur between clips.

The order of playback is determined by the sequence attributes in Clip and ImageClip. Clips and Image Clips can be interspersed. The sequence attribute indicates the order of playback. Note that sequence is a signed integer, so playback could start with clips or images with a negative value sequence.

Instances of Clip elements shall be listed in ascending order of sequence. Instances of ImageClip elements shall be listed in ascending order of sequence.

Except as noted below, the sequence attribute shall be unique across all instances of Clip elements within a PlayableSequence instance. sequence attributes in a PlayableSequence shall have contiguous values. Within a Playable Sequence, there shall be at least one Clip instance with a sequence attribute that is either missing or zero ('0'). This is considered the primary clip. Track selection is performed on the primary clip.

Multiple clips can exist with the same sequence value when the player is expected to choose just one clip to play at a time. For example, if multiple dub card clips are included, they are given the same sequence number. The player is expected to play the clip with @language matching the playback language. If pre-roll clips are provided based on territory (e.g., to reflect antipiracy or rating cards), multiple clips can be given the same sequence as long as Region is properly encoded. If some territories have more pre-roll clips than others, it is acceptable to have a situation where nothing is played for a given sequence. For example, if territory 1 has 2 clips



Ref: TR-META-MMM Version: v1.13 Date: March 20, 2024

and territory 2 has one clip, sequence -2 has one clip (for territory 1) and sequence -2 has two clips (for territories 1 and 2).

The seamless attribute is meaningless for the first clip and should not be specified. If specified, it shall be ignored.

Element	Attribute	Definition	Value	Card.
PlayableSequence- type				
	PlayableSequenceID	Identifier used to refer to the PlayableSequence. Must be unique within an Extras definition.	manifest:PlayableSequenceID- type	
Clip		Clip of audiovisual playback material.	manifest:AudiovisualClipRef- type	1n
ImageClip		An image to be played for a period of time (duration).	manifest:ImageClipRef-type	0n
ReferenceID		Identifiers that identify the PlayableSequence. Additional information can be obtained using these Identifiers. We strongly suggest that at least one instance be an EIDR ID.	md:ContentIdentifer-type	0n
SequenceTimeline		Timeline (timecode) adjustments within the Playable Sequence. PresentationStart represents the beginning of the first clip in the sequence.	manifest:PresentationTimeline - type	01

#### 5.2.3.2 <u>AudiovisualClipRef-type</u>

A Clip is a subset of audio, video, subtitles or some combination.

The following defines an audiovisual clip.

Element	Attribute	Definition	Value	Card.
AudiovisualClipRef- type				
	sequence	Indicates sequence of this clip relative to other clips in the same grouping. Order is	xs:integer	01



Ref: TR-META-MMM Version: v1.13 Date: March 20, 2024

		from lowest value to highest. Clip sequence values need not be sequential.		
	seamless	If 'true', this clip is to be played immediately following previous clip (i.e., frame to frame).	xs:boolean	01
	audioLanguage	Indicates this Clip is associated with a particular audio language; typically used for dub cards.	xs:language	01
	clipID	Unique identifier for this clip. For example, can be used to match dub cards to specific audio tracks	md:id-type	01
PresentationID		Identifier for Presentation that may contain combinations of audio, video and subtitles.	manifest:PresentationID- type	
EntryPointTimecode		Beginning timecode for clip. If absent, start is the beginning of the track.	manifest:Timecode-type	01
ExitPointTimecode		Timecode for end of clip. If absent, end is the end of the track.	manifest:Timecode-type	01
Region		Region where clip applies. If absent, clip applies worldwide. Within a set of Clips in a Playable Sequence with the same Sequence value, if any Clips have Region set, at most one Clip may have Region absent.	md:Region-type	0n
Purpose		Intended use of clip (e.g., card).	manifest:TrackMetadata Purpose-type	01
CardsetSeq		Sequence number of Card corresponding with CardsetList/Cardset/Sequence in Video, Image or Subtitle Inventory.	xs:integer	01
Branching		Information for branching as described in Section 5.2.5	manifest:PlayableBranch -type	01

## 5.2.3.3 AudioClipRef-type

A Clip is a subset of audio. This is useful for features such as audio loops.

The following defines an audio-only clip.

Element Attribute Definition Value	Card.	
------------------------------------	-------	--



Ref: TR-META-MMM Version: v1.13 Date: March 20, 2024

AudioClipRef-type				
	sequence	Indicates sequence of this clip relative to other clips in the same grouping. Order is from lowest value to highest.	xs:integer	01
	seamless	If 'true', this clip is to be played immediately following previous clip.	xs:boolean	01
	clipID	Unique identifier for this clip. For example, can be used to match dub cards to specific audio tracks	md:id-type	01
AudioTrackID		Identifier for audio track.	manifest:AudioTrackID-type	
EntryPointTimecode		Beginning timecode for clip. If absent, start is the beginning of the track.	manifest:Timecode-type	01
ExitPointTimecode		Timecode for end of clip. If absent, end is the end of the track.	manifest:Timecode-type	01
Region		Region where audio for the clip applies. If absent, clip applies worldwide. Within a set of Clips in a Playable Sequence with the same Sequence value, if any Clips have Region set, at most one Clip may have Region absent.	md:Region-type	0n

## 5.2.3.4 <u>ImageClipRef-type</u>

An Image Clip is an image reference and duration, such that the duration indicates how long the referenced image should be played. It is to be played equivalently to a Presentation of length duration that shows a single image for the duration.

The following defines an Image Clip.

Element	Attribute	Definition	Value	Card.
ImageClipRef-type				
	sequence	Indicates sequence of this clip relative to other clips in the same grouping. Order is from lowest value to highest.	xs:integer	01



Ref: TR-META-MMM Version: v1.13 Date: March 20, 2024

		T	T	_
	seamless	If 'true', this clip is to be played with immediately following previous clip (i.e., frame to frame).	xs:boolean	01
	audioLanguage	Indicates this Clip is associated with a particular audio language; typically used for dub cards.	xs:language	01
	clipID	Unique identifier for this clip. For example, can be used to match dub cards to specific audio tracks	md:id-type	01
ImageID		Identifier for Image in the Inventory.	manifest:ImageID-type	
Duration		How long the image is to be displayed.	xs:duration	01
Region		Region where clip applies. If absent, clip applies worldwide. Within a set of Clips in a Playable Sequence with the same Sequence value, if any Clips have Region set, at most one Clip may have Region absent.	md:Region-type	0n
Purpose		Intended use of clip (e.g., card).	manifest:TrackMetadataPurpo se-type	01
CardsetSeq		Sequence number of Card corresponding with CardsetList/Cardset/Sequence in Audio or Subtitle Inventory.	xs:integer	01
Branching		Information for branching as described in Section 5.2.5	manifest:PlayableBranch-type	01

## 5.2.4 Playable Sequence constraints to support default track selection

Annex A. defines Default Track Selection. This algorithm assumes that the entire video has the same tracks. This is not necessarily the case in a Playable Sequence where the individual Presentations do not have the same tracks. The section constrains Playable Sequences to support track selection.

There are two primary use cases supported by these constraints. The first is a work that is divided into sections. A common example is a movie that can show with or without deleted scenes. In this case, all Presentations must have the same combination of tracks.



Ref: TR-META-MMM Version: v1.13 Date: March 20, 2024

The second use case involves material that appears prior to the main title or following the main title. Content commonly in this category includes anti-piracy notices and distributor logos. These do not typically have alternate tracks.

One Presentation with the full complement of tracks, typically the main feature, is used for track selection. Other Presentations must either match that Presentation's audio track or have a single audio track; and must match that Presentation's subtitle track or have no subtitles

Track Selection is based on the 'primary clip' as defined in Section 5.2.3.1. Track selection for clips other than the primary clip is as follows:

• If the clip has the same tracks as the primary clip, the same tracks are chosen as were chosen for the primary clip.

#### Otherwise

- That clip must have zero or one audio tracks. If a track is present, it is always selected. Note that this track would usually be a music and effect track.
- That clip must have zero or one subtitle tracks. If a track is present, it is always selected. The most useful case is a language-neutral image subtitle track.

#### 5.2.5 Playable Sequence for Branching

Branching is the ability follow different paths through Playable Sequences based on some external input, presumably user choice. Branching is implemented as a state machine, where each Clip or ImageClip is a state and BranchChoice is used to determines the next state.

#### 5.2.5.1 PlayableBranch-type

Describes current next states and how to get there.

Element	Attribute	Definition	Value	Card.
PlayableBranch-type				
	branchStateID	Identifier for this state. Useful for determining if state has been visited before.	md:id-type	01
BranchChoice		Information about each possible choice leading to next state	manifest:PlayableBranch Choice-type	1n

#### 5.2.5.2 PlayableBranchChoice-type

Describes current next states and how to get there.



Ref: TR-META-MMM Version: v1.13 Date: March 20, 2024

Element	Attribute	Definition	Value	Card.
PlayableBranchChoice- type				
	branchChoiceID	Identifier for this choice.	md:id-type	01
Applicability		Information about each possible choice leading to next state	xs:string	0n
Label		Descriptive label for choice. Can be presented to user.	xs:string	1n
	language	Language for localization of Label	xs:language	01
DescriptionID		Identifier that refers to description.	md:ContentID-type	0n
NextSequenceID		SequenceID of next state's Playable Sequence	md:PlayableSequencel D-type	
	sequence	Sequence number of Clip or Image Clip within Playable Sequence referenced by NextSequenceID, corresponding with @sequence in those objects.	xs:integer	01

Applicability indicates what to do when this path is reached, possibly based on whether the path has been visited before. Implementations need not implement all of these, but here are some potential values

- 'any' Applies regardless of previous visits (default)
- 'univisted' Applies if path has not been been visited already
- 'visited' only applies if state has been visited already'
- 'default-visited' If state has been visited, this is the default next path
- 'default-notvisited' If state has not been visited, this is the default next path
- 'random' randomly pick a state
- 'random-not-visited' randomly pick a state, but don't follow a path already taken.

There are two fields used to assist in making the choice. The first is Label, which is a user-readable label for the choice. The other is DescriptionID. The intent is for this to be a ContentID to metadata that can have localized descriptions, artwork or anything else that could be presented to a user. However, DescriptionID could be any ID that references information/algorithms/etc. that can drive a path.



Ref: TR-META-MMM Version: v1.13 Date: March 20, 2024

#### **6 PICTURE GROUPS AND GALLERIES**

Images may be provided with a main title, or as supplements to supplemental audiovisual material.

Images are grouped and sequenced. Basic models allow for a single sequence (slide show). More advanced models allow more complex navigation paths.

The Gallery, part of an Experience, defines how a Picture Group is displayed.

## 6.1 Picture Group

The top level definition for Picture Groups is PictureGroupList-type. It contains one or more Picture Groups.

Within PictureGroupList-type, PictureGroup elements may appear in any order.

Element	Attribute	Definition	Value	Card.
PictureGroupList-type				
PictureGroup		A list of Picture Groups.	manifest:PictureGroup-type	1n

## 6.2 Picture Group Type

A Picture Group consists of one or more references to pictures.

To facilitate selection of the correct image, Picture Groups can contain descriptive information as follows:

- Type and Subtype the intended use for the Picture. For example, is the picture intended for a storefront or for an interactive display?
- Style Reference the style associated with the pictures. This is typically used in interactive applications to indicate the particular interactive menu design associated with these pictures (e.g., small icons). It can also be used when pictures are used in different contexts (e.g., a tiled product display vs. a product page).

Furthermore, to support the selection of the correct individual picture, pictures may be annotated. Annotations include

- Localized captions to be displayed with images
- Languages of text in images (for localization)
- Intended sequence for playback in a gallery.
- Localized alternate text for accessibility.



Ref: TR-META-MMM Version: v1.13 Date: March 20, 2024

Element	Attribute	Definition	Value	Card.
PictureGroup-type				
	PictureGroupID	Identifier for the Picture Group. Must be unique within an Extras element.	manifest:PictureGroupID-type	
Picture		An individual picture within the PictureGroup.	manifest:Picture-type	1n
Туре		Primary Type for this Picture Group. Indicates the intended use for these Pictures. See below	xs:string	01
SubType		Additional type information.	xs:string	0n
StyleRef		Style Reference for Picture Group. If the entire PictureGroup applies to more than one Style, multiple one instance is included for each Style.	xs:string	0n

Type is encoded as follows

- 'Retail' Intended for retail application such as a storefront.
- 'App' Intended for a menu or interactive application
- 'Gallery' Intended for use in an image gallery.

## 6.2.1 Picture-Type

Picture-Type describes an individual picture, including how it relates to other pictures when sequenced within a Gallery.

Note that an image (ImageID) may be referenced by more than one Picture. The picture might have different annotation and be used in a different context. Hence, a unique PictureID is required.

PictureID can be reused in multiple Picture Groups when they differ only in StyleReference. The only currently defined use case for PictureID reuse is interactive applications, although other use cases are allowed. This should always be used with catuion.

Element	Attribute	Definition	Value	Card.
Picture-type				
PictureID		Identifier for this Picture.	manifest:PictureID-type	



Ref: TR-META-MMM Version: v1.13 Date: March 20, 2024

ImageID		Reference to an image for the Picture. Multiple instances represent multiple resolutions of the same image.	manifest:ImageID-type	1n
	resolution	Resolution for this image. Encoded in accordance with [CM] ArtReference/@resolution	xs:string	01
ThumbnaillmageID		Reference to a thumbnail image for the image referenced in ImageID.  Multiple instances represent multiple resolutions of the same thumbnail.	manifest:ImageID-type 0n	
	resolution	Resolution for this thumbnail. Encoded in accordance with [CM] ArtReference/@resolution	xs:string	01
LanguageInImage		If there is any text visible in the image, this element identifies this language. Anticipated use is to determine when alternate text is required.	xs:language 01	
AlternateText		Alternate text to be used for accessibility.	xs:string 0n	
	Language	Language of AlternateText	xs:language	01
Caption		Caption for the image.	xs:string	0n
	Language	Language of Caption	xs:language	01
Sequence		Order of this Picture in Picture Group.	xs:nonNegativeInteger 01	
Purpose		Purpose of image. Encoded in accordance with [CM] ArtReference/@purpose. Multiple instances can be included if image serves more than one purpose.	xs:string 0n	

It is assumed that accessible applications will perform text-to-speech on Caption if no AlternateText is provided. If provided, AlternateText is intended to replace Caption with any caption information plus a description of the contents of the image.



Ref: TR-META-MMM Version: v1.13

Date: March 20, 2024

If there is only one Picture in the PictureGroup, Sequence should be omitted. If there is more than one Picture in the Picture Group then either

- Pictures are unordered: no Picture may have a Sequence
- Pictures are ordered: all Pictures must have a unique Sequence. The first Picture must have a Sequence of 0.

ThumbnailImageID allows a thumbnail image associated with the primary image to be included. A typical use of a thumbnail image is for use in galleries where there is both a thumbnail view and a full image view. Thumbnail images should only be used where scaling the main image would result in unsatisfactory results, or when targeted for a device that is incapable of scaling the full images with adequate performance.



Ref: TR-META-MMM Version: v1.13 Date: March 20, 2024

#### 7 INTERACTIVE APPLICATIONS, TEXT AND TIMED SEQUENCES

This section defines data describing interactive applications and text.

## 7.1 Applications

The term "app" and "application" are used interchangeably in this specification.

An Application Group (App Group) is a collection of applications with different implementations that differ primarily in the environment in which they run. For example, a Navigation Application for a TV series might have native implementations for Android, Windows, Mac and iOS; and HTML5 and declarative XML definitions. There might be distinct implementations for specific system versions. These would all have similar behavior, allowing a user to navigate the series' seasons, episodes and extras material. All these implementations would be in the same Application Group. The Experience references the Application Group to specify the functionality and the player or the player environment chooses the most appropriate application for the circumstances.

The information for selecting the appropriate application is included deep in the Inventory. However, to facilitate easier access and to allow a TrackGroup to stand alone, this information is replicated for each application.

#### 7.1.1 AppsGroupList-type

Element	Attribute	Definition	Value	Card.
AppsGroupList-type				
AppGroup		Instances of App Groups.	manifest:AppsGroup-type	0n

#### 7.1.2 AppsGroup-type

AppsGroupType defines which interactive applications perform the same function, but are implemented for different platforms. For example, a declarative XML extras experience, an Adobe Flash application and an HTML5-based application could each be listed.

Element	Attribute	Definition	Value	Card.
AppGroup-type				
	AppGroupID	Unique identifier for this App Group.	manifest:AppGroupID-type	
InteractiveTrackReference		Reference to an Interactive track (i.e., application)	manifest:InteractiveTrackRefe 0n rence-type	



Ref: TR-META-MMM Version: v1.13

Date: March 20, 2024

Within InteractiveTrackReference instances the priority attribute is the relative priority of the application implementation. A smaller number is a higher priority, with '1' being the highest priority.

Within an AppGroup-type instance, each InteractiveTrackReference/priority child SHALL be unique.

InteractiveTrackReference elements, lists the track priority order for all applications within the group.

The priority attribute can be used to specify priority order amongst equivalent apps. For example, given XML, Adobe Flash and HTML5, one could specify that HTML5 is the preferred application by giving it the highest priority (i.e., priority='1').

#### 7.1.2.1 InteractiveTrackReference-type

InteractiveTrackReference-type allows applications that perform the same function to be grouped. An instance of InteractiveTrackReference-type exists for each application that performs the same function. Selection of the appropriate track requires following the InteractiveTrackID to the metadata in Inventory.

Element	Attribute	Definition	Value	Card.
InteractiveTrackReference -type				
	priority	Priority of this implementation relative to other implementations in the TrackGroup.	xs:positiveInteger	01
InteractiveTrackID		The InteractiveTrackID references an interactive track in the Inventory.	manifest:Interactive TrackID-type	
Compatibility		Application encoding information, used to select appropriate Application implementation. As there maybe multiple target platforms for a given implementation, multiple instances can be included.	md:DigitalAssetInter activeEncoding-type	1n

#### **7.2** Text

A Text Group is a collection of related inventory Text objects that are related. Related objects serve the same function and are the same function, but differ in localization. Note that other differentiating attributes might be added in the future.



Ref: TR-META-MMM Version: v1.13 Date: March 20, 2024

#### 7.2.1 TextGroupList-type

Element	Attribute	Definition	Value	Card.
TextGroupList-type				
TextGroup		Instances of Text Groups.	manifest:TextGroup-type	0n

# 7.2.2 TextGroup-type

Text groups allow related Text Objects to be connected.

The most typical connection is Text Object that have the same data but in different languages. In this case, all Text Objects referenced by TextObjectID would differ in TextObject/@Language.

Element	Attribute	Definition	Value	Card.
TextGroup-type				
	TextGroupID	Identifier for Text Group	manifest:TextGroupID-type	
	language	Language of this Text Group	xs:language	01
TextObjectID		Reference to Text Object in Inventory	manifest:TextGroupID-type	0n

#### 7.3 Timed Events

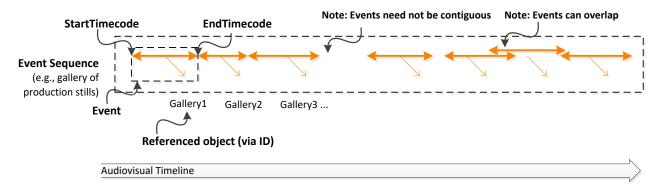
Timed Events provide an association between a period of audiovisual playback and other objects. This can be used to inform a player that additional material (e.g., audio/video, images, apps, script text or links) are associated with a period of playback.



Ref: TR-META-MMM Version: v1.13

Date: March 20, 2024

The following illustrates an Event Sequence consisting of several events. In this example, each event refers to a Gallery.



#### 7.3.1 TimedEventSequenceList-type

All Timed Event Sequences are contained within the TimedEventSequenceList-type.

Element	Attribute	Definition	Value	Card.
TimedEventSequenceList -type				
TimedEventSequence		Instances of TimedEventSequence	manifest:TimedEventSequence- type	1n

#### 7.3.2 TimedEventSequence-type

A Timed Event Sequence is a series of events tied to the playback of a Presentation of Playable Sequence.

Timed Event Sequences are connected to either a Presentation or a Playable Sequence. This holds true regardless of how the Timed Event Sequence is referenced. That is, regardless of how the Timed Event Sequence is referenced, whether it is from a Presentation or a Playable Sequence, all event timing is relative to the Presentation or Playable Sequence referenced within the Timed Event Sequence.

Element	Attribute	Definition	Value	Card.
TimedEventSequence- type				
	TimedSequenceID	Unique identifier for Timed Sequence	manifest:TimedSequenceID- type	



Ref: TR-META-MMM Version: v1.13 Date: March 20, 2024

PresentationID	Presentation to which the Event Sequence is associated	manifest:PresentationID-type	(choice)
PlayableSequenceID	Playable Sequence to which the Event Sequence is associated	manifest:PlayableSequenceID -type	
TimedEvent	A sequenced Timed Event	manifest:TimedEvent-type	1n

#### 7.3.3 TimedEvent-type

Each event contains a time range, a Type and SubType to describe the event a reference to an object associated with that time range. For example, a Presentation might be reference if there is a featurette associated with a section of video. Also included is an Offset, Timecode or start string associated with the referenced object.

Element	Attribute	Definition	Value	Card.
TimedEvent-type				
StartTimecode		Beginning of time period relative to the start of the Presentation or Playable Sequence associated with event	manifest:Timecode-type	
EndTimecode		End of time period relative to the start of the Presentation or Playable Sequence associated with event	manifest:Timecode-type	
Туре		Type of event	xs:string	
SubType		Additional detail on Type of event	xs:string	0n
Confidence		Value between 0-1 representing confidence in other Timed Event data. These values often apply when result is generated automatically.	xs:decimal	01
PresentationID		Reference to object associated with	manifest:PresentationID-type	(choice)
PlayableSequenceID		time period specified by StartTimecode and Endtimecode	manifest:PlayableSequenceID- type	
PictureID			manifest:PictureID-type	
GalleryID			manifest:GalleryID-type	
AppGroupID			manifest:AppGroupID-type	



Ref: TR-META-MMM Version: v1.13 Date: March 20, 2024

AppID			md:id-type	
TextGroupID			manifest:TextGroupID-type Multiple instances are allowed if each instance refers to a Text Group with a different language.	
	index	Index to reference specific TextString within Text Group	xs:integer	
URL			manifest:URL-type	
AdID		Ad-ID as per [Ad-ID]	xs:string, pattern: [a-zA-Z1-9][a-zA-Z0- 9]{10}[hHdD]?	
ISRC		International Standard Recording Code (ISRC)	xs:string, pattern: [A-Z0-9]{2}- [A-Z0-9]{3}-[0-9]{2}-[0-9]{5}	
ProductID		Product identifier.	manifest:OtherID-type	
OtherID		Any other identifier, for extension. This must be understood in context.	manifest:OtherID-type	
TimePeriod		Definition of a time period associated with the scene.	manifest:EventPeriod-type	
Location		Definition of a location associated with the scene.	manifest:EventLocation-type	
People		Time is associated with a person.	md:BasicMetadataPeople-type	
<u>UPC</u>		Universal Product Code. GTIN is preferred.	xs:string	
GTIN		Global Trade Item Number; such as a Universal Product Code (UPC), as per [GTIN].	xs:string	
ErrorCategory		Error category in accordance with QC Vocabulary [QCVocab]. Extensions are acceptable.	xs:string	01 (sequen ce)
ErrorTerm		Error category in accordance with QC Vocabulary [QCVocab]. Extensions are acceptable.	xs:string	
<u>PictureArea</u>		An area in a video frame.	md:QCArea-type	<u>0n</u>



Ref: TR-META-MMM Version: v1.13 Date: March 20, 2024

Offset	Offset within referenced object.	xs:integer	01 (choice)
TimecodeOffset	Timecode offset into referenced audiovisual content. This only applies when PresentationID or PlayableSequencID are present.	manifest:Timecode-type	(crioice)
Initialization	Text that instructs the referenced object where to start. This only applies when AppGroupID is present.	xs:string	
Terms	Any other terms	md:Terms-type	<u>0n</u>

Encoding of Type is as follows:

- 'Synchronous referenced object is presented in parallel with playing video, starting at main playing video's StartTimecode. This may include second screen.
- 'Pause' Main video is paused and TimedEvent is presented. Once TimedEvent concludes, playback proceeds
- 'Stop' Main video is stopped and referenced object is presented. There is no implication that main video would continue following presentation of referenced object.
- 'Substitution' Referenced object is played in lieu of the playing video during the period from StartTimecode to EndTimecode. For example, a referenced 30 second video would replace 30 seconds of the playing video.

Subtype encoding is the subject of Best Practices.

Namespace for ProductID can include the following. ID encoding should be in accordance with the namespace. Where an ID has multiple variants (e.g., EAN-13 and EAN-8), the variant can be determined from the ID. Where not, additional Namespace values should be defined.

- 'UPC' Universal Product Code
- 'EAN' European Article Number
- 'JAN' Japanese Article Number
- 'ISBN' International Standard Book Number
- 'GRid' Global Release Identifier

#### 7.3.3.1 EventLocation-type

This is an experimental section and might change in future versions.



Ref: TR-META-MMM Version: v1.13 Date: March 20, 2024

An Event Location is a place associated with a scene. Time could be real, such as in a filming location, or it could be fictional (e.g., "Mos Eisley").

Element	Attribute	Definition	Value	Card.
EventLocation- type				
Туре		Type of location.	xs:string	
	fictional	Indicates if event corresponds with a real location ('false') or a fictional location ('true').	xs:boolean	01
Name		Name of location	xs:string	01
Address		Address of location, expressed as a string.	xs:string	01
EarthCoordinate		Real coordinates	manifest:EventLocationEarthCoord- type	01
OtherCoordinates		Either fictional coordinates or an alternate real coordinate system.	manifest:EventLocationOtherCoord- -type	01

#### 7.3.3.1.1 EventLocationEarthCoord-type

Defines an Earth coordinate in terms of latitude, longitude and elevation.

Element	Attribute	Definition	Value	Card.	
EventLocationEarthCoord- type					
Latitude		Latitude coordinate in decimal degrees	xs:double	(optional sequence)	
Longitude		Longitude coordinate in decimal degrees	xs:double		
ElevationMeters		Elevation in meters	xs:double	01	

## 7.3.3.1.2 EventLocationOtherCoord-type

Defines coordinate in terms of an alternate (non-lat/long) coordinate system.



Ref: TR-META-MMM Version: v1.13 Date: March 20, 2024

Element	Attribute	Definition	Value	Card.
EventLocationOtherCoord- type				
	system	Coordinate system name	xs:string	
Coordinate		Longitude coordinate	xs:string	1n
	label	Label for this particular coordinate.	xs:string	

The @system attribute defines what coordinate system is used. For example, if Universal Transverse Mercator is used, system could be 'UTM'. If Star Trek's Galactic Coordinates is used, the system could be "Star Trek 1" (Star Trek had more than one coordinate system). This document does not control the vocabulary at this time.

Coordinate is the actual coordinate, such as "000-mark-2" for a Star Trek. If the system uses more than one coordinate, instances should include @label to distinguish coordinates. Star Wars uses an X, Y, Z coordinate system so there would be three instances of Coordinate, with @label being "X", "Y" and "Z" respectively.

#### 7.3.3.2 EventPeriod-type

This is an experimental section and might change in future versions.

An Event Period is a time or a time period associated with a scene. Time could be real, such as in a documentary, or it could be fictional (e.g., "Star Date"). It can also be an absolute time or relative to some reference.

Element	Attribute	Definition	Value	Card.	
EventPeriod-type					
	absolute	'true' if this is an absolute time, 'false' if relative to some reference. Generally a reference is to a previous event.	xs:boolean	01	
Туре		Type of time reference.	xs:string		
	fictional	Indicates if event corresponds with a real timeline ('false') or a fictional timeline ('true').	xs:boolean	01	
Start		Time of event or, if End is included, beginning of event	md:YearDateOrTime		(choice between Start/End and
End		End of event.	md:YearDateOrTime	01	StanyEnd and



Ref: TR-META-MMM Version: v1.13 Date: March 20, 2024

FictionalStart		Equivalent to Start but for fictional time units.	xs:string		FictionalStart/ FictionalEnd)
	units	Fictional time units	xs:string	01	i ictionalEnd)
FictionalEnd		Equivalent to End but for fictional time units. Units are the same as FictionalStart.	xs:string	01	

### 7.3.4 TimedEventList-type

This is a simplified list of timed events. It's intent is for inclusion in Presentation.

Element	<u>Attribute</u>	<u>Definition</u>	Value	Card.
TimedEventList-type				
TimedEvent		Instances of TimedEvent	manifest:TimedEvent-type	<u>1n</u>

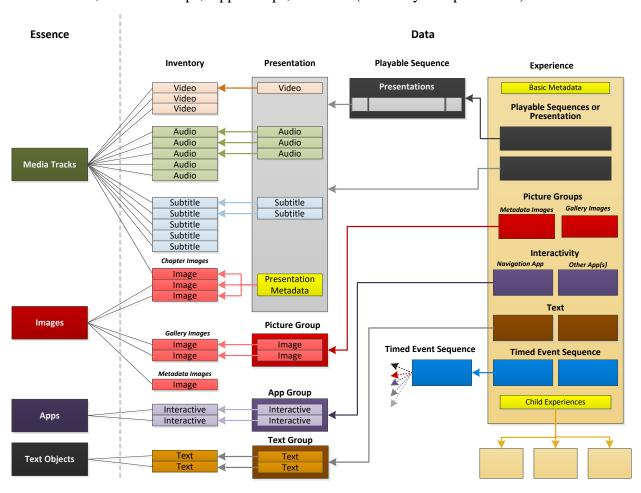


Ref: TR-META-MMM Version: v1.13 Date: March 20, 2024

#### **8 EXPERIENCE**

The Experience is the top-level element for determining what can be offered to a user. It defines which other elements comprise a user experience.

The following illustrates how Experiences related to Programs, Playable Sequences, Presentations, Picture Groups, App Groups, and Text (text not yet implemented).



An Experience consists of pointers to the following objects:

- Presentations and Playable Sequences audiovisual material
- Picture Groups metadata images (cover art) and galleries
- Applications applications used to navigate the experience and other applications such as games

There is metadata at the Experience level and also metadata at the each object referenced by the Experience.

The Experience contains applicability information about language and region so targeted Experiences can be created.



Ref: TR-META-MMM Version: v1.13

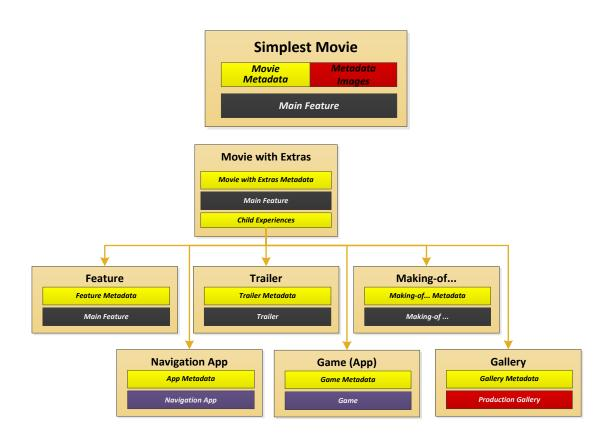
Date: March 20, 2024

Experiences need to work with all content relationships such as episode/season/series, movie series and franchises. Consequently, Experiences can reference subordinate (child) Experiences recursively. This is explained in the following section.

### 8.1 Experience Structure

A viewing experience can be more than a single title. The Experience model supports a broad range of content relationships. The simplest cases are single titles and episodic title.

The following example represents the simplest movie Experience ("Simplest Movie") and a more complex Experience ("Movie with Extras"). Note that metadata images exist wherever metadata exists, although it is not always shown in the illustrations.



The Simple Movie has metadata and the audio, video and subtitles for the main feature. Also included, but not shown, is metadata for the main feature. As the Experience references Sequences and Presentations, all features of Presentations and Inventory including chapters, track selection information and detailed metadata is available. "Simple Movie" includes an application, actually an AppGroup, to navigate the various titles and a game. It also includes a Gallery of production images.



Ref: TR-META-MMM Version: v1.13

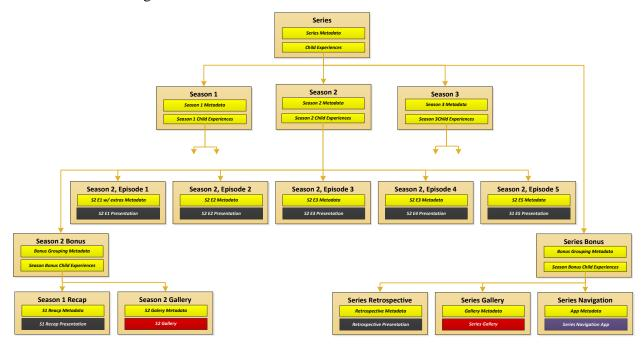
Date: March 20, 2024

The following example shows episodic material. At the top level is an Experience element describing the TV series.



In this example, there is a gallery and navigation application. To accommodate grouping, Experience is recursive with ExperienceChild pointing to Experience elements for subordinate Experiences. In this case, the subordinate Experiences are season.

The following illustrates a series with extras:



There is a Series-level object that includes series-level metadata, a navigation application and a series gallery. In this case there also a Presentation containing a series retrospective. As the retrospective applies across all seasons it is maintained at the series level.

The series consists of three seasons each with metadata, metadata images and a gallery unique to that season. Season 2 also includes a Season 1 recap Presentation.



Ref: TR-META-MMM Version: v1.13 Date: March 20, 2024

In this example, the seasons reference individual episodes (only Season 2 shown). Additional material can also be attached to episodes.

## 8.2 Experience List

The ExperienceList element contains one or more instances of Experience elements. Each instance may be international, or it might be targeted towards some combination of region and language. Playback behavior is to select the best fit for the applicable region.

Element	Attribute	Definition	Value	Card.
ExperienceList-type				
Experience		Each instance contains a collection of Title and Gallery elements, possibly specific to a combination of language, region and/or version.	manifest:Experience-type	1n

Experience elements may have language attributes and Region elements that indicate which instance should be used. The first filter is language. That is, a player should first select Experience elements with a suitably matching language. An Experience element without a matching language is assumed to match all languages not present in other Experience elements. Once language is matched, the Region should be matched.

The following is the order of preference for matches (highest first)

- Matching language and Region
- Matching Region element and no language attribute present
- Matching language attribute and no Region element present
- Any other match of language
- Any other match of Region
- No match (no rules on selection)

A match cannot occur if either ExcludedLanguage or ExcludedRegion is matched.

For the purposes of matching

- The absence of a matching ExcludedLanguage element is considered equivalent to no language match.
- The absence of a matching ExcludedRegion is considered equivalent to no Region present.

It is up to the implementation whether it processes the version attribute.



Ref: TR-META-MMM Version: v1.13 Date: March 20, 2024

# 8.3 Experience-type

The Experience element defines which titles and galleries apply.

Element	Attribute	Definition	Value	Card.
Experience-type				
	ExperienceID	Unique Identifier for this Experience	manifest:ExperienceID- type	01
	version	Experience version, used when player accepts multiple versions. For this specification, version='1'.	xs:double	
	updateNum	Version of this document. Initial release should be 1. This is a value assigned by the manifest creator that should only be incremented if a new version of manifest is released. If absent, 1 is to be assumed. This is generally only used for selective update workflows.	xs:integer	01
Туре		Type of Experience	xs:string	01
SubType		SubType of Experience	xs:string	0n
Language		Language for which Experience was authored	xs:language	1n (optional choice)
ExcludedLanguage		Excluded language for which Experience was authored.		
Region		Region for which Experience was authored	md:Region-type	1n
ExcludedRegion		Excluded region from which Experience was authored.		(optional choice)
ContentID		ContentID for Basic Metadata describing the Experience.	md:ContentID-type	01
Audiovisual		Audiovisual titles. The first title must be the main title and have Type='main'.	manifest:Audiovisual-type	01
Арр		Identifies applications associated with this Experience.	manifest:ExperienceApp- type	01



Ref: TR-META-MMM Version: v1.13 Date: March 20, 2024

Gallery	An image gallery associated with this Experience. Gallery's purpose is to define playback assets. PictureGroupID is used for inventory.	manifest:Gallery-type	01
PictureGroupID	References to PictureGroups. This includes PictureGroups in Galleries as well as PictureGroups in metadata.	md:PictureGroupID-type	1n
TextGroupID	References to TextGroups.	md:TextGroupID-type	0n
TimedSequenceID	Reference to Timed Sequence that is associated with Experience	mainfest:TimedSequencel D-type	0n
ExperienceChild	Child Experience elements. Usage is defined below.	manifest:ExperienceChild- type	01

Type and SubType are reserved for future definition. Currently, the only defined value for Type is

• 'external' – Indicates that Experience is defined in a separate Manifest file. This allows this Manifest to pass validation when Manifest data is spread across files. This allows grouping Manifest to be created without replicating information already in other Manifests.

ContentID can refer either to the ContentID associated with metadata, or if Inventory/Manifest/Alias is used, ContentID may refer to an alias ContentID (i.e., Alias/@ContentID). In this case, the aliased ContentID will be substituted as part of the dealiasing process.

PictureGroupID must be used in applications where it might not be immediately clear how images are organized. For example, when Experience is used as part of a delivery manifest PictureGroupID informs the ingestion process where to find images such as metadata images and gallery images. This will include references to all Picture Groups referenced in Gallery elements. The reason for this apparent redundancy is that Gallery is to be used for the organization of playback, not the organization of ingestion. In circumstances where Experience is part of a complete package it is not necessary to include PictureGroupID elements.

#### 8.3.1 Audiovisual

A collection of playable video, audio, subtitles and other behavior defined by an Audiovisual element. This can be the main feature, promotions such as trailers, or value added material such as making-of videos or deleted scenes.



Ref: TR-META-MMM Version: v1.13 Date: March 20, 2024

If PresentationID, PlayableSequenceID and PlayableSequence are missing, this Experience defines a condition where audiovisual content cannot be fulfilled. One example of this condition is pre-sale.

Element	Attribute	Definition	Value	Card.
Audiovisual-type				
	ContentID	Content Identifier associated with the Basic Asset Metadata describing this Program.	md:ContentID-type	01
Туре		Type of this title (see below)	xs:string	
SubType		Additional detail on type	xs:string	0n
PresentationID		Identifier for the Presentation associated with this title. Used when there is no need for a Playable Sequence.	manifest:PresentationID-type	
PlayableSequenceID		Identifier for a Playable Sequence. Used when PlayableSequence is referenced.	manifest:PlayableSequenceID -type	01 (choice)
PlayableSequence		Playable Sequence definition. Used when a separate PlayableSequence element cannot be referenced.	manifest:PlayableSequence- type	
ContentID		ContentID for Basic Metadata describing the Experience.	md:ContentID-type	01

At least one of PresentationID, PlayableSequenceID or PlayableSequence must be included if the intent is to play content. If the intent is information, such as pre-order, then these may be excluded, but ContentID must be included.

ContentID can refer either to the ContentID associated with metadata, or if Inventory/Manifest/Alias is used, ContentID may refer to an alias ContentID (i.e., Alias/@ContentID). In this case, the aliased ContentID will be substituted as part of the dealiasing process

Type describes the top-level nature of the Program. Note that useful information in the Program can also be found in BasicMetadata or ReferenceID information in the referenced Presentation. Type is enumerated as follows:

• 'Main' – Main title (typically the feature)



Ref: TR-META-MMM Version: v1.13 Date: March 20, 2024

- 'Promotion' Trailers, teasers, etc.
- 'Bonus' Additional material related toward the Main Program, such as, deleted scenes, making-of, etc.
- 'Other' Any other material included

SubType can add additional detail, especially to 'Bonus' Type. SubType may include terms such as 'Deleted Scenes' or 'Making-of'. For encoding suggestions see, *MDDF Encoding Guidance: Audiovisual Type and Subtype* [BP-AVType].

#### 8.3.2 ExperienceApp

ExperienceApp defines an application associated with an Experience.

The ExperienceApp is independent of target platform—it references AppGroup elements which encapsulate that information.

An application used to navigate the experience is called a Navigation Application. If a Navigation Application is present, it must be first and include Type='nav'. If child experiences are referenced by the Experience element, the Navigation Application is assumed to either navigate the child Experiences or be capable of handing off to control to Navigation Applications in the children.

The name of the application (AppName) and content rating (Rating) are included as metadata. It is likely that additional metadata will be added in the future.

If AppGroupID is missing, this Experience defines a condition where application cannot be fulfilled. One example of this condition is pre-sale.

Element	Attribute	Definition	Value	Card.
ExperienceApp-type				
	ApplD	Content Identifier associated with the Basic Asset Metadata describing this Program.	md:ContentID-type	01
Туре		Type of this title (see below)	xs:string	
SubType		Additional detail on type	xs:string	0n
AppGroupID		Reference to the App Group that references the application.	manifest:AppGroupID-type	01
AppName		Readable name of the application. This may be localized with the language attribute.	xs:string	0n



Ref: TR-META-MMM Version: v1.13 Date: March 20, 2024

	language	Language of the AppName.	xs:language	01
Rating		Basic Metadata Content Rating. Common Rating encoding should be used.	md:ContentRating-type	01
ContentID		Reference to BasicMetadata that contains a description of this application. Referenced Metadata must have WorkType='app'	md:ContentID-type	01

Type uses the following encoding

- 'nav' Navigation Application; that is, an application used to navigate the experience.
- 'game' Corresponds with [CM] WorkType (Section 4.1.1.1) of 'Game'
- 'Immersive' Corresponds with [CM] WorkType of 'Immersive' (Immersive Content such as AR, VR, MR and 360 video).
- 'Mixed-Media' Correspond with [CM] WorkType of 'Mixed-Media (Mixed Media Experience)
- 'other' A type not otherwise defined here.

If AppName/@language is absent and a single Experience/@language is present, that language can be assumed. If there is no @language match, and one AppName contains no @language attribute, that AppName should be used. At most one AppName can be included without an @language attribute.

#### 8.3.3 Gallery

The user interface for the presentation of images is called a Gallery. The Gallery contains enough information to provide a simple display of images.

A gallery contains

- Name Used for gallery selection)
- Picture Group Images associated with Gallery. The Gallery will include all images in the Picture Group.
- Background Image or video background with optional audio.
- Auto-advance timing If system is to display images automatically, how long to dwell on each slide.

If PictureGroupID is missing, this Experience defines a condition where gallery cannot be fulfilled. One example of this condition is pre-sale.



Ref: TR-META-MMM Version: v1.13 Date: March 20, 2024

Element	Attribute	Definition	Value	Card.
Gallery-type				
	GalleryID	Identifier that uniquely identifies this instance of Gallery-type. This is used as a reference for presentation implementations. For example, a menu intended to be associated with this gallery could refer to this GalleryID.	md:GalleryID-type	01
Туре		Type of the gallery. Reserved for future use.	xs:string	01
SubType		Additional detail on type	xs:string	0n
PictureGroupID		Picture Group containing Pictures for gallery	manifest:PictureGroupID	01
GalleryName		Title of Gallery	xs:string	0n
	language	Language of gallery	xs:language	01
ContentID		Reference to BasicMetadata that contains a description of this gallery. Referenced Metadata must have WorkType='gallery'	md:ContentID-type	01

# 8.3.4 ExperienceChild

Each ExperienceChild element references a child Experience. The model is described in Section 8.1.

Element	Attribute	Definition	Value	Card.
ExperienceChild-type				
Relationship		Defines the relationship between the parent and child Experiences	xs:string	01
SequenceInfo		Sequence information ordering the children.	md:ContentSequenceInfo- type	01
ExperienceID		Reference to child Experience	manifest:ExperienceID	(choice)

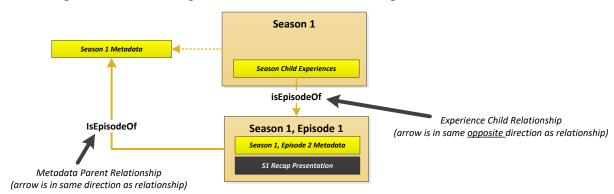


Ref: TR-META-MMM Version: v1.13 Date: March 20, 2024

ALID	Logical Asset ID (ALID) reference used as an indirect reference to other content. Used when Experience constitutes a Bundle.	md:AssetLogicalID-type	
ExternalManifestID	A Manifest ID referring to an external Media Manifest containing the Experience referenced by ExperienceID. If Experience is empty but ManfiestID is not known, include ExternalManifestID with no data.	md:id-type	01

Relationship is the mirror image of Common Metadata BasicMetadataParent-type/@relationshipType. That is BasicMetadata reference child to parent while Experiences reference parent to child. The same controlled vocabulary used. The Relationship elements is encoded using the controlled vocabulary for BasicMetadataParent-type/@relationshipType as defined in [TR-META-CM], Section 4.1.4.2. Relationship supersedes instances of BasicMetadata/Parent/@relationshipType.

For example, if the Experience is a season and the child is an episodes, the 'isepisodeof' relationship is used even though the direction of the arrow implies 'isseasonof'.



SequenceInfo provides information on the sequencing of the Child Experiences. This supersedes any sequencing in the Child Experience. Specifically, if BasicMetadata in the Child Experience contains SequenceInfo, the ExperienceChild/SequenceInfo supersedes BasicMetadata/SequenceInfo. For example, if the Child Experience is an episode ExperienceChild/SequenceInfo determines the episode sequence. This supports regionalized episode reordering.

In lieu of ExperienceID, a child can be reference by an ALID. This is used in the case of bundled content, although other uses may exist. Note that by referencing with ALID, the Experience ID will be resolved in the target Manifest. This is more practical than pulling that information into this ExperienceChild instance.



Ref: TR-META-MMM Version: v1.13 Date: March 20, 2024

ExternalManifestID is used when the Experience is contained in a separate file. For example, a Season Manifest might reference an Episode Experience that exists in a separate Manifest. When ExternalManifestID is present, there may not be an Experience with that ID contained in the same file. That is, the Manifest is valid only if the Experience is not present. If the referenced Manifest is available, and the Experience is not present there, the referencing Manifest is not valid.



Ref: TR-META-MMM Version: v1.13

Date: March 20, 2024

#### 9 MAPPING ALIDS TO EXPERIENCES

A Logical Asset defines a set of content. The mapping from ALID to Experience is performed through a Logical Asset identifier (ALID) that identifies an entire set of content to the Experiences associated with that content.

An Avail uses an ALID to identify the content associated with that Avail. Consequently, this map is used to map Avails to Experiences.

### 9.1 ALID-Experience Map List

The AvailsExperienceMaps element contains one or more instances of ALIDExperienceMap.

Element	Attribute	Definition	Value	Card.
AvailsExperienceMapList-type				
ALIDExperienceMap		Each instance contains a collection of mappings	manifest:ALIDExperienceMap- type	1n
RelatedExperienceID		ID for Experiences related to the ALID, such as, Series for a Season ALID.	manifest:ALIDExperienceChild- type	0n

# 9.2 ALID-Experience Map

This type maps ALIDs to Experience based on conditions that may exist at that time.

A mapping from an ALID to an Experience indicates that Experience is to be used in conjunction with offering or fulfilling that ALID. Because an Experience can be localized, an ALID can map to multiple Experience instances. For example, if there was an Experience for Country A and another Experience for the rest of the World, the ALID would map to both Experiences (i.e., two ExperienceID instances).

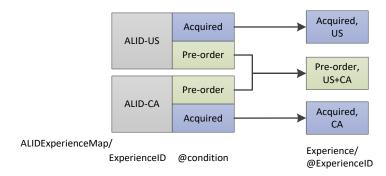
It is also possible that a single Experience may be used to provision more than one ALID. For example, a movie available in both Canada and the US could have a different ALID for each country's offering due to differences in the entitlement.

When used in conjunction with Avails, the appropriate Experience to use when responding to a request for a specific ALID can also depend on conditions such as the current window (e.g., 'Pre-Order') or prior actions by a consumer (e.g., the asset has been purchased). In this case the combination of ALID and @condition is used to map to the Experience.



Ref: TR-META-MMM Version: v1.13 Date: March 20, 2024

The following illustration is an example of two ALIDs that are specific to their respective regions (US and CA). There are distinct Experience instances for US and CA. There is also an Experience shared by both regions for the Pre-order condition.



Note that even though a single Experience ("Pre-order, CA+US") is shared between US and CA for the pre-order condition, they are driven by distinct Avails, so they can have their own business terms.

#### 9.2.1 ALIDExperienceMap-type

Element	Attribute	Definition	Value	Card.
ALIDExperienceMap -type				
ALID		Logical Asset ID included in an Avail.	md:AssetLogicalID-type	1n
	deprecated	If 'true', indicates that ALID is no longer in use in Avails or Title Lists. Defaults to 'false' unless ExperienceID/@deprecated='true'	xs:boolean	01
ExperienceID		ID of the Experience associated with the ALID.	manifest:ExperienceID- type	1n
	condition	The condition of the Experience in the context of this ALID. (see below)	xs:string	01
	licenseType	LicenseType from Avails [Avails]. @licenseType is only valid when condition is "Acquired"	xs:string	01
	deprecated	Same meaning as ALID/@deprecated. This can only be used when there is one ALID and one ExperienceID. Preferred method is to use ALID/@deprecated.	xs:boolean	01



Ref: TR-META-MMM Version: v1.13 Date: March 20, 2024

bonus	Map to this Experience when offer includes bonus. This is typically signaled with the Bonus field in Excel Avails, or the Bonus term in XML Avails	xs:boolean	01
-------	--	------------	----

An ALID with @deprecated flag is no longer included in Avails, Title Lists and other licensing documents. However, older documents and database might still reference these ALIDs. Inclusion of these ALIDs in the ALIDExperienceMap facilitates reconciliation with current ALIDs.

The @condition attribute indicates the condition under which an Experience will be used. This is the means to communicate the Experience that reflects the user's ability to acquire and access content. The primary use case for @condition is to distinguish which Experiences to use during different windows. Other applications are allowed.

The following values for @condition should be used for the associated conditions. For example, if the condition is a pre-offer, use the term 'Pre-offer'. Note that 'asset' refers to logical asset:

- 'Unavailable' Asset cannot be sold or fulfilled. Typically, no information is shared.
- 'Pre-offer' Asset is intended for offer at a future date. Typically, information is shared, but with no opportunity to acquire. This also applies to holdbacks where asset cannot be sold or fulfilled.
- 'Pre-order' Asset can be sold, but not fulfilled.
- 'Hold' Asset has been sold, but it cannot be fulfilled. This applies to both preorders and holdbacks.
- 'For-sale' Asset can be sold and fulfilled. This is the default and is assumed if @condition is absent.
- 'Acquired' Asset has been acquired (through sale or promotion) and can be fulfilled. Acquired also covers the state where content has been purchased, it can be fulfilled, but not sold.

When @condition is "Acquired", @licenseType may be included. @licenseType indicate the Avails License Type (e.g., "SVOD" and "EST") associated with this mapping. Valid values can be found in [Avails]. @licenseType allows a user experience to be differentiated for SVOD, EST, rental, etc. Other states are not impacted by License Type.



Ref: TR-META-MMM Version: v1.13 Date: March 20, 2024

#### 9.2.2 RelatedExperience

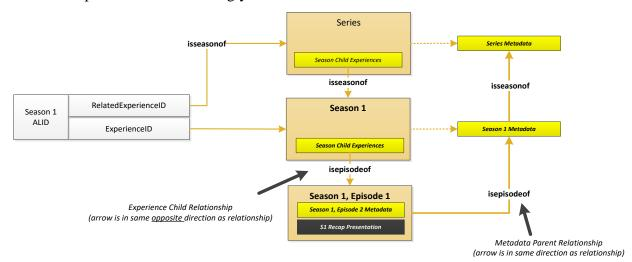
Related Experiences are those that are not directly mapped from the ALID but apply to the ALID. For example, a Series is related to a Season ALID. Without this construct it would be difficult to find a Series Experience.

Related Experiences need not be in the same Manifest.

ExperienceChild-type is used for this element. The direction of the relationship assumes that the referenced Experience is the Parent, as in md:BasicMetadata/Parent. For example, if the ALID is for a Season, the reference to the Series Experience would use the 'isseasonof' Relationship.

Related Experiences can be any object with a meaningful relationship. For example, a movie (e.g., Die Hard) could reference an Experience for the movie series (e.g., Die Hard series). A movie in a 'universe' could reference a universe Experience.

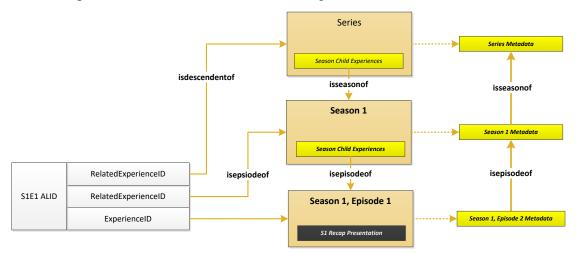
The following illustration shows a ALIDExperienceMap containing one ExperienceID pointing to the Season Experience and a RelatedExperienceID pointing to the Series. Relationships are shown accordingly.





Ref: TR-META-MMM Version: v1.13 Date: Warch 20, 2024

When a relationship skips generations (e.g., from episode to series) the 'isdescendentof' relationship is used. This shown in the following illustration.





Ref: TR-META-MMM Version: v1.13

Date: March 20, 2024

#### 10 DELIVERY FILE MANIFEST

Content is generally delivered in multiple files, referred to here as a Package. The File Manifest describes the various pieces associated a Package.

This structure assumes the following files:

- Manifest file A file with data described in this section
- Metadata files
- Media files audio, video, subtitle, apps, images, text, interactivity/apps)
- Avails files
- Ancillary files (any other files)

To group files, there is the concept of a Package. A Package is all the files contained within the manifest, including the manifest itself. A Package is identified with a unique PackageID.

File formats are not addressed here, but these types represent the expression of information in files.

# 10.1 FileManifestInfo-type

This defines the Manifest. The manifest includes the definition of a Package and defines the contents of the Package. This includes a listing of all files included together along with identifying information about each file.

Element	Attribute	Definition	Value	Card.
ManifestInfo-type				
PackageID		Unique identifier for package	xs:string	
PackageDateTime		Date and time package generated	xs:dateTime	
Publisher		Organization with whom the package is associated. This is the entity to be contacted with any inquiries associated with the Manifest.	md:OrgName-type	
AvalisEntryID		ID for any Avails associated with this Package.	md:id-type	0n
TotalFilesInPackage		Count of files	xs:int	
FileInfo		Information about each file in manifest	manifest:FileInfo-type	1n
ExceptionFlag		Human attention is required. See Comments.	xs:boolean	01
Comments		Any comments or instructions to accompany Package	xs:string	01



Ref: TR-META-MMM Version: v1.13 Date: March 20, 2024

#### 10.1.1 FileInfo-type

FileInfo-type is used to describe each file in the Package. The data in this element should correspond with physical attributes of the file. For example, a file's name corresponds with Location, its file extension or type embedded in the file corresponds with Type, and Hash can be generated from its contents.

The FileInfo-type information ensures that a file is correctly identified. As the Package may be delivered separately from other files, the FileInfo-type ensures the correct files are identified.

It is envisioned that Location will be used to facilitate network downloading of assets. The metadata is delivered without the file, and the filed is retrieved from Location.

Element	Attribute	Definition	Value	Card.
FileInfo-type				
Location		Information that can be used to locate the file. This may be excluded, if Identifier is sufficient to distinguish the file. Location is encoded in accordance with the Location-type definition above.	manifest:Location-type	1n
Identifier		Identifiers associated with this file.	md:ContentIdentifier- type	0n
FileVersion		Version of the file. If absent '0' is assumed. A higher number indicates a newer version.	xs:nonNegativeInteger	01
FileDate		File version date or dateTime. This can be used to distinguish this version of the file as part of file identification.	xs:union(xs:date, xs:dateTime)	01
Туре		Type of file	xs:string "manifest" "metadata" "media" "avail" "ancillary"	
Length		The length of the file in bytes. If a Hash is used, this is the exact number of bytes that was used when generating the Hash.	xs:nonNegativeInteger	
Hash		File hash of the entire file. Multiple hashes can be included.	md:Hash-type	0n
MIMEType		MIME type of file	xs:string	01



Ref: TR-META-MMM Version: v1.13 Date: March 20, 2024

WrapperFormat	Description of how file is packaged. If this is a file of type media, this value corresponds with Container Type from [CM], Section 6.2.1.1.	xs:string	01
ContainerMetadata	If file is a media container, ContainerMetadata includes information about how to decode the file.	md:ContainerMetadata- type	01
Delivery	Information about how the file is delivered.	manifest:FileDelivery- type	

Common Metadata defines the appropriate encoding for different hash methods. For packaged files, MD5 is the preferred method.

### 10.1.2 FileDelivery-type

This element describes how a file will be delivered.

Unless otherwise noted, FileInfo/Location is assumed to be the local filename.

Element	Attribute	Definition	Value	Card.
FileDelivery-type				
DeliveryMethod		The mechanism by which the file has been or will be delivered.	xs:string	
TransferLocation		Location where file will be transferred to or from.	xs:anyURI	01
Organization		Organization delivering file. This may be different from FileManifest/Publisher	md:OrgName-type	01
Contact		Contact information in case there are any comments, questions or problems.	md:ContactInfo-type	01
EstDeliveryDate		Estimated delivery date	xs:date	01
OtherInstructions		Other instructions for the receiving party	xs:string	01

The value of certain fields depends on the delivery method. Some DeliveryMethod values indicate file status rather than method of delivery. Encoding is as follows:



Ref: TR-META-MMM Version: v1.13 Date: March 20, 2024

DeliveryMethod	Definition	TransferLocation	Other
http	retrieved via HTTP GET	URL where file is located	Local filename must match filename in path
ftp-pull	Recipient will retrieve file via FTP	ftp site	
ftp-push	Sender with send file via FTP	<not used=""></not>	
email	Sender will send via email	email file will be sent to in 'mailto:' format.	
physical		Filename on media. Full path if appropriate	
filesite	Intended for file sharing sites such as Dropbox	Reference to file in appropriate account	
other	Some other method agreed upon by parties		See OtherInstructions for details
delivered	This file was delivered in an earlier version of this File Manifest	n/a	EstDeliveryDate should include the date when delivered.
future	This file will be delivered at a future time. This is to inform the recipient to expect the file at a later time.	n/a	If known, EstDeliveryDate should include an estimate of when the file will be delivered.
removed	This file is no longer applicable and should be removed by the recipient.		

### 10.2 File Delete Manifest

The FileDeleteManifest element of FileDaleteManifest-type is provided to allow the sender to signal to the recipient that files already delivered should be removed.

This structure is similar to the File Manifest, but each file listed is intended to be deleted. In general, the information in the File element should match the original FileManifest exactly.

Element	Attribute	Definition	Value	Card.
FileDeleteManifest- type			manifest:FileManifest- type (by extension)	
	type	Type of delete operation. There are currently no pre- defined values and may be used bilaterally.	xs:string	01
	reference	Reference information as defined bilaterially.	xs:string	01



Ref: TR-META-MMM Version: v1.13 Date: March 20, 2024

Description	A description of this deletion manifest. This information is for reference, and will not generally result in human intervention.	xs:string	01
Instructions	Any instructions accompanying deletion manifest. The presence of this element should signal human intervention.	xs:string	01



Ref: TR-META-MMM Version: v1.13 Date: March 20, 2024

#### 11 MEDIA MANIFEST EDIT

Some workflows require that a Media Manifest be modified after its delivery. This section describes an element that enables the editing process.

Edits must be performed with care as they can corrupt the internal structure of a Media Manifest. For example, if an Inventory item is removed but is still referenced, but the Media Manifest may be syntactically correct but it will not be valid for playback. It is recommended that update workflows account for situations likely to cause corruption. The element includes features to support good processes. For example, the ManifestID and updateNum attributes can be used to ensure updates are applied in the correct order.

Specific update workflows are left to best practices and bilateral agreements.

# 11.1 MediaManifestEdit-type

The MediaManifestEdit element is of MediaManfestEdit-type. This element provide 1) attributes for managing the update workflow, 2) IDs of elements to objects, and 3) objects to add. All operations are performed on a single Media Manifest.

At least one of DeleteObjects and AddObjects must be included. Both may be included.

Element	Attribute	Definition	Value	Card.
MediaManifestEdit-type				
	type	Type of operation. There are currently no pre-defined values and may be used bilaterally.	xs:string	01
	reference	Reference information as defined bilaterially.	xs:string	01
	ManifestID	Unique identifier for this manifest	md:id-type	01
	updateNum, workflow, etc.	Workflow-related attributes.	md:Workflow-attr	01
	ExtraVersion Reference	A string that describes the version of the extras.	xs:string	01
Source		Source information about this Manifest—where it came from.	manifest:ManifestSource-type	01
DeleteObjects		Objects to be deleted from Media Manifest.	manifest:MediaManifestEditD elete-type	01



Ref: TR-META-MMM Version: v1.13 Date: March 20, 2024

AddObjects	Objects to be added to Media Manifest after DeleteObjects are deleted.	manifest:MediaManifestEditA dd-type	01
------------	--	--	----

### 11.1.1 MediaManifestEditDelete-type

The MediaManifestEditDelete-type lists identifiers of objects to be deleted from an existing Media Manifest.

All delete operations are performed before any Add operations.

Element	Attribute	Definition	Value	Card.
MediaManifestEditDelete -type				
AudioTrackID		Objects with this ID will be deleted.	manifest:AudioTrackID-type	0n
VideoTrackID			manifest:VideoTrackID-type	0n
SubtitleTrackID			manifest:SubtitleTrackID-type	0n
ImageID			manifest:ImageID-type	0n
InteractiveTrackID			manifest:InteractiveTrackID- type	0n
TextObjectID			manifest:TextObjectID-type	0n
TextGroupID			manifest:TextGroupID-type	0n
TimedEventSequenceID			manifest:TimedEventSequenc e-type	0n
PlayableSequenceID			manifest:PlayableSequenceID -type	0n
PresentationID			manifest:PresentationID-type	0n
PictureID			manifest:PictureID-type	0n
GalleryID			manifest:GalleryID-type	0n
AppGroupID			manifest:AppGroupID-type	0n
ExperienceID			manifest:ExperienceID-type	0n



Ref: TR-META-MMM Version: v1.13 Date: March 20, 2024

ALIDExperienceMap	Matching map will be deleted.	manifest:ALIDExperienceMap -type	0n
ContentID	Basic Metadata with this ID will be deleted.	md:ContentID-type	0n
LocalizedInfoRef	LocalizedInfo elements matching Content, language and optionally region will be deleted. If Region absent, LocalizedInfo elements matching ContentID and language will be deleted, regardless of region.	manifest:MediaManifestEditLo cRef-type	0n

#### 11.1.1.1 <u>MediaManifestEditLoc-type</u>

This element is designed to match LocalizedInfo elements within md:BasicMetadata-type. ContentID and Language must match exactly. Region is matches from general to specific. That is, if Region is expressed in terms of country, it matches all LocalizedInfo elements that contain regions in that country. If Region is expressed in countryRegion form, then only an exact match applies. If LocalizedInfo does not contain a Region element, then the presence of the Region element here will always fail to match.

Element	Attribute	Definition	Value	Card.
MediaManifestEditLocRef -type				
ContentID		Matches md:BasicMetadata-type/@ContentID	md:ContentID-type	
Language		Matches md:BasicMetadata- type/LocalizedInfo/@language	xs:language	
Region		Matches md:BasicMetadata- type/LocalizedInfo/Region	md:Region-type	01

### 11.1.2 MediaManifestEditAdd-type

The MediaManifestEditAdd-type is almost identical to the MediaManifest-type; the differences being the removal of attributes—these are promoted to the parent element—and the cardinality of top-level elements all being optional—certain elements are required in MediaManifest-type.



Ref: TR-META-MMM Version: v1.13 Date: March 20, 2024

Element	Attribute	Definition	Value	Card.
MediaManifestEditAdd- type				
Compatibility		Same as MediaManifest-type	manifest:Compatibility-type	01
Inventory		manifest:Inventory-type		01
Presentations			manifest:PresentationList- type	01
PlayableSequences			manifest:PlayableSequenceLi st-type	01
PictureGroups			manifest:PictureGroupList- type	01
AppGroups			manifest:AppGroupList-type	01
TextObject			manifest:InventoryTextObject- type	01
TextGroup			manifest:TextGroup-type	01
TextGroups			manifest:TextGroupList-type	01
Experiences			manifest:ExperienceList-type	01
ALIDExperienceMaps			manifest:ALIDExperienceMap List-type	01



Ref: TR-META-MMM Version: v1.13 Date: March 20, 2024

#### ANNEX A. TRACK SELECTION PROCESS

This section describes the intended use of Track Selection information found in the Presentation element. The intended purpose is to select <u>default</u> tracks; that is, determining which tracks should be played based on user-preference and context, unless the user makes another selection.

The following stages occur in track selection:

- 1. The Device assigns a default System Language
- 2. A User optionally changes System Language; and may selects preferences such as audio and subtitle languages, and subtitle type
- 3. The Device selects default audio track and subtitle track (Primary Subtitling Presentation Track), if applicable
- 4. A User may optionally select specific audio track or subtitle track (Primary Subtitling Presentation Track)
- 5. The Device selects subtitle tracks for forced subtitles (Alternate Subtitling Presentation Track), if applicable
- 6. Playback can begin. User selections may require repeating some steps above. For example, changing tracks (Step 4) would require performing Step 5.

This Annex uses the following terminology:

- The following subtitle definitions are used to describe what is in a subtitle track
  - o Forced Subtitle: A subtitle with only one instance of Inventory/Subtitle/Type where that instance equals 'forced'.
  - Other Subtitle: A subtitle with no instances of Inventory/Subtitle/Type equal to "forced"
  - Mixed Subtitle: A subtitle with at least one instance of Inventory/Subtitle/Type equal to 'forced'; and at least one instance of Inventory/Subtitle/Type not equal to "forced"
    - Within a Mixed Subtitle track, subtext and subpicture elements that are to be displayed as forced subtitles are referred to as 'forced elements' and



Ref: TR-META-MMM Version: v1.13 Date: March 20, 2024

elements that are not to be displayed as forced elements are referred to as 'non-forced elements'

- From a User's perspective, subtitles are either "on" or "off", however, in both cases subtitle elements may be displayed. The following definitions indicate what subtitles elements are presented when subtitles are off and on, what tracks contain those elements, and what audio track contains audio for playback
  - Primary Subtitling Presentation Mode: corresponds to subtitles are "on". When in Primary Subtitling Presentation Mode, the Primary Subtitling Presentation Track will be presented.
  - Primary Subtitling Presentation Track: The subtitle track that is to be presented during Primary Subtitling Presentation. An Other Subtitle track or a Mixed Subtitle track will be decoded and presented during Primary Subtitling Presentation.
  - Alternate Subtitling Presentation Mode: corresponds to subtitles are "off". When
    in Alternate Subtitling Presentation Mode, only forced elements within the
    Alternate Subtitling Presentation Track will be presented (if any). An Alternate
    Subtitle can be forced subtitle elements within a Mixed Subtitle track or a Forced
    Subtitle track.
  - O Alternate Subtitling Presentation Track: The subtitle track that includes the forced subtitle elements to be presented during Alternate Subtitling Presentation. Forced subtitle elements within a Mixed Subtitle track or all elements in a Forced Subtitle track will be presented during Alternate Subtitle Presentation. Note that for a Mixed Track, the Selected Primary Subtitle Track and the Selected Alternate Subtitle Track might be the same track.
- The following definition indicates what audio track contains audio for playback
  - o Selected Audio Track: The audio track selected for play.

#### A.1. Defined Preferences

The following are Input Variables to default track selection and must be selected prior to default track selection.

• System Language (required)



Ref: TR-META-MMM Version: v1.13 Date: March 20, 2024

- User Preferred Audio Type. The type of audio preferred by the user. Type enumeration is as per md:DigitalAssetAudioData-type/Type. By default this should be "primary"
- User Preferred Audio Language (optional) User preference for audio language which applies to all DCCs
- User Preferred Subtitle Language (optional) User preference for subtitle language which applies to all DCCs
- User Preferred Subtitle Type (optional) The type of subtitle preferred by the User for the purposes of selecting default audio and subtitle tracks. Type enumeration is as per md:DigitalAssetSubtitleData-type/Type. By default this should be 'normal'.

Devices are assumed to have the following capabilities

- Allow a User to override Input Variables
- Allow a User to select a specific audio track
- Allow a User to select a specific subtitle track for Primary Subtitling Presentation
- Allow a User to turn "on" and "off" subtitles
  - When "On", decode and present the Primary Subtitling Presentation Track and display all forced and non-forced elements.
  - When "Off": decode and present the Alternate Subtitling Presentation Track and only display forced elements

#### A.2. Default Audio and Subtitle Track Selection

This section defines algorithms for selecting default audio track and default subtitle track.

Default tracks are selected prior to initial playback and prior to User's making specific tracks selections. Section A.4 defines an "Assumed Device" model to reflect expected device behavior during default track selection.

In a Playable Sequence, track selection is performed on the "primary clip" in accordance with Section 5.2.4. The selection is applied to other tracks where matching tracks exist. Presentation constraints ensures that Presentations will either have the same audio and/or subtitle tracks or a single audio track making track selection on these other tracks deterministic.

The following rules apply to the decision flow:



Ref: TR-META-MMM Version: v1.13 Date: March 20, 2024

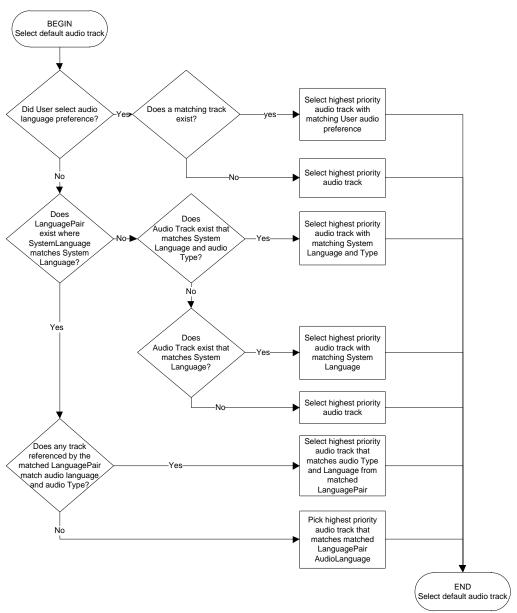
- When matching and selecting tracks, only tracks that are playable on the Device should be considered. Tracks that are not playable should be ignored. For example, a track with a CODEC not supported by the Device would never be selected.
- When multiple elements match equivalently
  - o If there are additional User preference and at least one element matches this preference, filter elements based on the User preferences. For example, if the user prefers original audio tracks, and an original audio track matches other criteria, select that track (i.e., a track with Type='primary' and @dubbed absent or 'false').
  - o Then, If elements are prioritized, return the element with the highest priority;
  - Otherwise, return the element that appears first in the metadata. For example, if a language lookup matches two LanguagePair instances equally well, the first LanguagePair to appear in the Presentation would be selected.
- If more than one Presentation element is present, the Presentation element with TrackSelectionNumber equal to 0 is referenced for automatic default track selection.
- In the diagrams, when an audio track is "selected" it is selected as the Selected Audio Track. When a subtitle track is selected, it is selected as a Selected Primary Subtitle Track, unless otherwise noted.
- In conditions referring to matching tracks of a given language, Inventory/Audio/Language is used for audio language matching and Inventory/Subtitle/Language is used for subtitle language matching.
- In conditions referring to matching tracks of a given type Inventory/Audio/Type is used for audio Type matching, and Inventory/Subtitle/Type is used for subtitle Type matching.
- When referring to Tracks referenced by LanguagePair this refers to all tracks referenced by Presentation/AudioTrackReference that match Inventory/Audio/Language in union with tracks referenced by Presentation/SubtitleTrackReference that match Inventory/Subtitle/Language.



Ref: TR-META-MMM Version: v1.13 Date: March 20, 2024

#### A.2.1. Default Audio Track Selection

This flow describes the assumed algorithm for selecting a Default Audio Track.

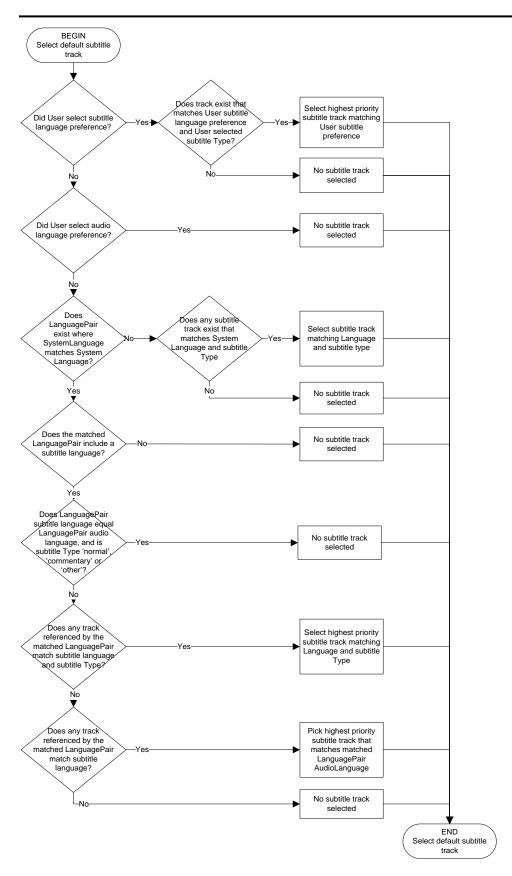


#### A.2.2. Default Primary Subtitling Presentation Track Selection

This flow describes the assumed algorithm for selecting a Default Subtitle Track.



Ref: TR-META-MMM Version: v1.13 Date: March 20, 2024





Ref: TR-META-MMM Version: v1.13

Date: March 20, 2024

## A.3. Alternate Subtitling Presentation Track Selection

An Alternate Subtitle Track is used for Forced Subtitles.

Forced subtitles are displayed either in conjunction with other subtitles, or when subtitles are turned off. That is, if subtitle is off and a suitable forced subtitle track (i.e., either a Forced Subtitle track or a Mixed Subtitle Track) is present, it will be displayed.

A forced subtitle track is expected to match the language of a selected audio track.

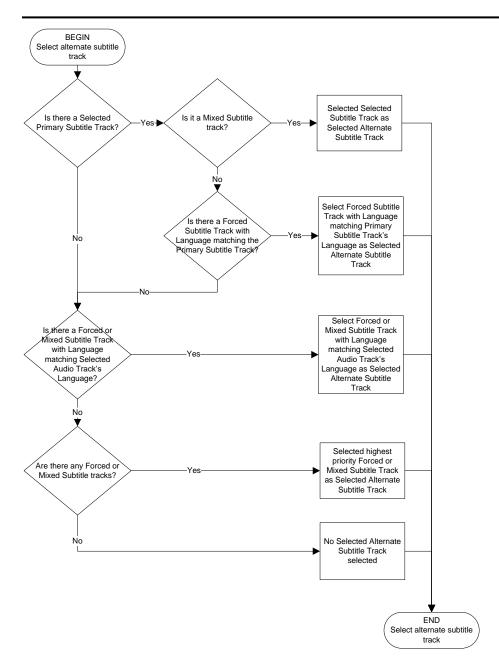
If a subtitle track contains information that allows differentiation between elements that are forced and not forced, then the forced subtitle track should be interpreted as the mixed track with only forced elements presented.

#### A.3.1. Select Alternate Subtitle Track

This flow describes the assumed algorithm for selecting the Alternate Subtitle Track.



Ref: TR-META-MMM Version: v1.13 Date: March 20, 2024



#### A.4. Assumed Device Model

This section defines an "Assumed Device" that exhibits the desirable behavior for default track selection and playback.

### A.4.1. Subtitle-specific Track Selection

Assumed Devices SHALL determine Primary Subtitling Presentation Track, as defined above and in accordance with Section A.4.4.



Ref: TR-META-MMM Version: v1.13 Date: March 20, 2024

Assumed Devices SHALL determine Alternate Subtitling Presentation Track, as defined above and in accordance with Section A.4.4.

The Assumed Device SHALL be capable of playing all glyphs defined for the Subtitle.

As a recommended practice, text subtitle track SHALL NOT be considered playable if both of the following are true:

- the Subtitle Track Language matches a 'Language Subtags' of [DMedia], Annex D.2, Table D-1
- the Assumed Device does not support rendering of all glyphs that correspond to the Unicode Code Points defined for matching Language Subtag in [DMedia], Annex D.2, Table D-1

An Assumed Device SHALL NOT select tracks that are not playable.

#### A.4.2. Device Subtitling Mode

An Assumed Device SHALL be in either Primary Subtitling Presentation Mode or Alternate Subtitling Presentation Mode.

As an initial condition, unless otherwise specified, an Assumed Device SHALL be in Alternate Subtitling Presentation Mode.

If a Primary Subtitling Presentation Track is selected through the Subtitling Track Selection process (Section A.3.1), the Assumed Device SHALL be in the Primary Subtitling Presentation Mode, unless the User has opted to turn subtitles off. That is, when a Primary Subtitling Presentation Track is selected, the Device is in Primary Subtitle Presentation Mode unless the User selects otherwise.

When a Primary Subtitling Presentation Track is selected through the Subtitling Track Selection process (Section A.3.1), Assumed Devices SHOULD provide the means for a User to turn subtitles off (Alternate Subtitling Presentation Mode) and on (Primary Subtitling Presentation Mode).

#### A.4.3. Subtitle Playback

During playback, when in Primary Subtitling Playback Mode, the Assumed Device SHALL decode and present the Primary Subtitling Mode Track.

During playback, when in Alternate Subtitling Playback Mode and an Alternate Subtitle Presentation Track has been selected through the Subtitling Track Selection process (Section A.3.1), Assumed Devices SHALL decode and present forced elements as per [DMedia] Section 6 from the Alternate Subtitle Presentation Track. In the case of a Forced Subtitle Track, this is all elements.



Ref: TR-META-MMM Version: v1.13

Date: March 20, 2024

Assumed Devices are not expected to decode and present more than one subtitle track simultaneously.

#### A.4.4. Audio and Subtitle Track Selection

The purpose of this section is to define behavior for Devices with respect to audio and subtitle track selection. This allows Devices to select default tracks consistent with the intent of the Content Providers.

Information is provided to assist Devices in selecting the appropriate audio and subtitle information. Information is contained in Presentation/TrackMetadata and Presentation/TrackSelections.

Track selection is made based on Device defaults (e.g., region and language), User preferences (e.g., language, accessibility), available tracks, TrackMetadata information and, if available, TrackSelections information. Generally, Users may override Device track selection. However, there are no overrides for Alternate Subtitle Presentation Track.

Additional terminology used in this section is defined at the beginning of his annex.

#### A.4.4.1. <u>Default Track Selection</u>

The Presentation element provides information that can be used to select default tracks in accordance with the Content Provider's intent. These data are defined in Section 5, and the assumed algorithm in Sections A.2 and A.3.

System Language and other language preferences SHALL be at least one language that can be represented as Language Tags as per [RFC5646] from the IANA Language Subtag Registry [IANA-LANG].

Assumed Devices SHALL set the System Language.

Assumed Devices SHOULD set the default System Language to match the user Interface language or Operating System language.

Devices SHOULD provide the means for Users to set the System Language.

Devices SHOULD provide System Language settings to include dialects. For example, "Latin Spanish" (IANA tag 'es-419') should be distinguished from "Castilian Spanish" (IANA tag 'es').

Devices SHOULD provide the means for User to select an audio preference for Type compatible with Presentation/TrackMetadata/Track/Audio/Type. For example, the User can select a Type of 'dialogcentric'.

Devices SHALL provide the means for User to select a subtitle preference for Type compatible with Presentation/TrackMetadata/Track/Subtitle/Type. For example, the User can select a Type of 'SDH'.



Ref: TR-META-MMM Version: v1.13

Date: March 20, 2024

Devices SHALL provide the means for User to select a language preference for audio.

Devices SHALL provide the means for User to select a language preference for subtitles.

Devices SHOULD provide the means for User to select a preference dubbed audio or original audio.

Prior to playback, Assumed Devices SHALL use track selection methods described in this Annex to select default audio and subtitle tracks.

#### A.4.4.2. User Track Selection

Assumed Devices SHALL provide the ability for a User to select the Selected Audio Track.

Assumed Devices SHALL provide the ability for a User to select the Primary Subtitling Presentation Track.

Assumed Devices SHALL NOT allow a User to select a Forced Subtitle as the Primary Subtitling Presentation Track.

Assumed Devices SHALL NOT allow the User to select the Alternate Subtitling Presentation Track.

Assumed Devices MAY persistently store User track selections for later use. In the future, these can be used in lieu of default track selection for this DCC.